Permian wood from Inner Mongolia, North China: with special reference to Palaeozoic climate change of North China Block

WANG JUN

Nanjing Institute of Geology and Paleontology, Academia Sinica, Nanjing 210008, PR China.

(Received 13 May 1999; revised version accepted 23 November 2000)

ABSTRACT

Jun W 2000. Permian wood from Inner Mongolia. North China: with special reference to Palaeozoic climate change of North China Block. Palaeobotanist 49(3): 353-370.

Three species of gymnosperm woods are discovered from the upper Shihhotse Formation of Inner Mongolia. North China, of which two are described as new, i.e., *Araucarioxylon neimongense* sp. nov. and *Araucarioxylon wudense* sp. nov. because of their high percentage of partly biseriate xylem rays. In accordance with Pant and Singh's (1987) suggestion on the taxonomy and classification of araucaroid fossil wood, the Palaeozoic gymnosperm fossil woods of araucaroid type in Cathaysian flora are re-evaluated. They are recombined within *Protophyllocladoxylon*, *Araucarioxylon*, *Zalesskioxylon*, *Chapmanoxylon* and *Cordaioxylon*. The presence or absence of growth rings and their vertical distribution pattern were closely related to the change of the palaeoclimatic condition resulted from the drifting of the North China Block from the tropical zone to the middle-high latitude zone throughout the late Palaeozoic.

Key-words-Fossil wood, Gymnosperm. Palaeoclimate, Cathaysian flora, North China.

उत्तरी चीन के अन्तर्वर्ती मंगोलिया से प्राप्त परमियन युगीन काष्ठ : उत्तरी चीन प्रखण्ड के पेलियोज़ोइकयुगीन जलवायुविक परिवर्तन के विशिष्ट सन्दर्भ में

वांग जुन

सारांश

उत्तरी चीन के अन्तर्वर्ती मंगोलिया के उपरि शिहोत्से शैलसमूह से अनावृतबीजी काष्ठ की तीन प्रजातियाँ खोजी गयी हैं, जिनमें अराउकेरियॉक्सीलॉन नेइमांगेन्सी नव प्रजाति तथा अराउकेरियॉक्सीलॉन वुडेन्सी नव प्रजाति नामक दो प्रजातियाँ उनमें आंशिक द्विपंक्तिक ज़ाइलम किरणों की उच्च प्रतिशतता के कारण नयी प्रजातियों के रूप में निर्धारित की गयी हैं. अराउकेरॉयड अश्मित काष्ठ के वर्गीकरण तथा वर्गिकी विज्ञान पर पंत एवं सिंह (1987) द्वारा दिए गए सुझावों के अनुरूप केथेसियाई वनस्पतिजात के अराउकेरॉयड प्ररूप के पेलियोज़ोइक अनावृतबीजी अश्मित काष्ठ का पुनर्मूल्यांकन किया गया है. इन्हें प्रोटोफ़िल्लोक्लैडॉक्सीलॉन, अराउकेरॉयड प्ररूप के पेलियोज़ोइक अनावृतबीजी अश्मित काष्ठ का पुनर्मूल्यांकन किया गया है. इन्हें प्रोटोफ़िल्लोक्लैडॉक्सीलॉन, अराउकेरियॉक्सीलॉन, जेलेक्सीऑक्सीलॉन, चैपमैनॉक्सीलॉन तथा कॉर्डऑक्सीलॉन के अन्तर्गत पुनः संयुक्त किया गया है. वृक्ष वलयों की उपस्थिति अथवा अनुपस्थिति तथा उनका ऊर्धाधर वितरण विन्यास उन पुराजलवायुविक स्थितियों में हुए परिवर्तनों से सहसम्बन्धित थे, जो सम्पूर्ण अन्तिम पेलियोज़ोइक कल्प के दौरान उत्तरी चीन प्रखण्ड के उष्णकटिबन्धीय मण्डल से मध्यम-उच्च अक्षांश मण्डल की ओर अपवाह के परिणामस्वरूप घटित हुए थे.

संकेत शब्द—अश्मित काष्ठ, अनावृतबीजी, पुराजलवायु, केथेसियाई वनस्पतिजात, उत्तरी चीन.

[©] Birbal Sahni Institute of Palaeobotany, India

INTRODUCTION

THE locality of present fossil wood is situated about 106°18' E, 39°30' N, namely, Wuda, a small town in Alashanzuoqi of Inner Mongolia Autonomous Region, China (Fig. 1). Geographically it belongs to the northern part of Helan Mountain, and tectonically near the northwestern edge of North China Block (NCB, hereinafter). Therein the Upper Palaeozoic deposition, which supported the typical Cathaysian flora, is of north China type. Its stratigraphy is represented by a schematic generalized columnar section (Fig. 2).

The present studied specimens have been recorded from the Upper Shihhotse Formation.

After Zalesskioxylon rhodeanum comb. nov. was reported from the Permian of Hulustai (about 106°4' E, 39°15' N), Inner Mongolia (Sze, 1946), work on Permian fossil wood in this region has been scanty. Nevertheless, the widely scattered fossil wood specimens are gradually drawing attention of Chinese palaeobotanists. A good example is the work of Wang *et al.* (2000). The specimens treated here were collected during the geological investigation on regional stratigraphy and palaeontology in the 1980s. All the specimens are strongly silicified, and only secondary woods were preserved. Three (transverse, radial, tangential) sections were prepared and studied in transmitted light.

All slides studied are housed in Nanjing Institute of Geology and Palaeontology, Academia Sinica, with catalogue numbers HEW 165, 166, 169, 170.

DESCRIPTION OF FOSSIL WOOD

Genus—ARAUCARIOXYLON Kraus, 1870

Type species—ARAUCARIOXYLON CARBONACEUM (Witham) Kraus. 1870

ARAUCARIOXYLON NEIMONGENSE sp. nov.

(Pl. 1.1-6; Fig. 3)

Diagnosis—Growth rings poorly developed; tracheids large, tangential and radial diameters at least 80 μ m; radial tracheid pits rounded, 1-5 seriate, usually 2-4 seriate; alternate in multiseriate arrangement, sometimes partly crowded in hexagonal form; most of xylem rays uniseriate, more than 1/3 partly biseriate, 1-35 cells high. Cross-field pits bordered, 1-7, mainly 3-5 in number.

Description—The new species is represented by a number of fragments of trunk, secondary xylem.

Transverse section—The tracheids are circular, elliptical or rectangular with rounded outline (Pl. 1·1,1a). When circular, diameter 25-40 μ m, normally 35 μ m; the thickness of tracheid walls 5-10 μ m; ray cells trapezoidal, usually one spans 2-3 tracheids. Neither resin canal nor resin parenchyma is observed.

Radial section—Pits on the radial wall of the tracheids (Pl. 1·3-6) are bordered, 1-5 seriate, mostly 2-4 seriate. Uniand biseriate pits are circular, not crowded, differing from pits of 3-5 seriate, which are distinctively crowded and partly in

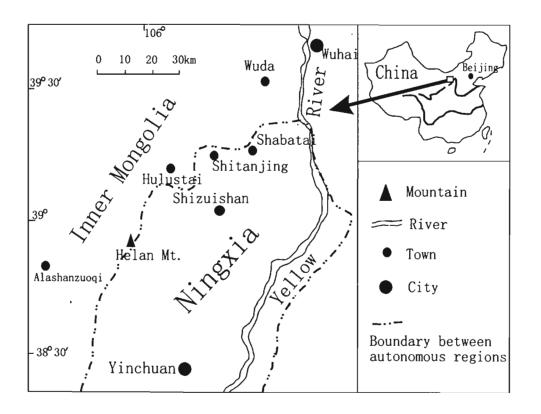


Fig. 1—Map showing the fossil locality.

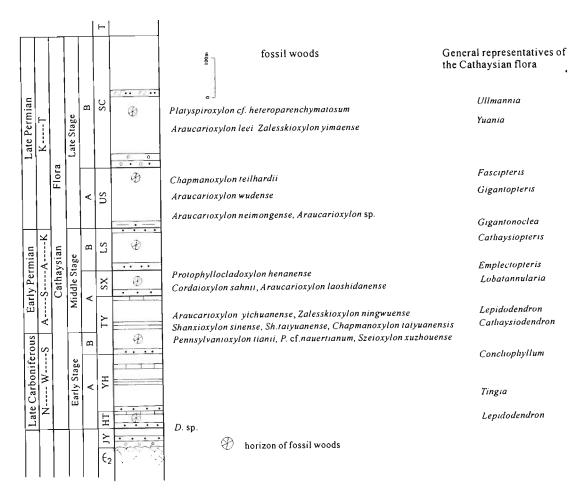


Fig. 2— Generalized columnar section of the Permian and Carboniferous in the northern Helan Mountain, as a representative of N. China: showing the stratigraphical occurrences of fossil woods, with contrast to the evolution of the Cathaysian flora (Li, 1997). (N–W–S = Namurian–Westphalian–Stephanian, A–S–A–K = Asselian–Sakmarian–Artinskian–Kungurian, K–T = Kazanian–Tatarian, A, B: floral member of each stage of the Cathaysian Flora). JY=Jingyuan Formation; HT=Hongtuwa Formation; TY=Taiyuan Formation; SX=Shanxi Formation; LS=Lower Shihhotse Formation; US=Upper Shihhotse Formation; SC=Shichienfeng Formation (after Yao *et al.*, 1994, revised).

hexagonal form; generally alternate in multiseriate arrangement; the pits measuring 7.5-10 μ m in diameter, pit pore oblong, oblique and crossed, with its large diameter 3/4, short diameter 1/3 of the pit itself. Xylem ray cells roughly rectangular (Pl. 1.3-5), 20 x 150 μ m ~ 45 x 415 μ m; ray cells little varies horizontally in size, each one spans 3-4 tracheids, as is in accordance with the observation in the transverse section (Pl. 1.1a). Cross-field pits bordered, disordered or horizontally aligned, normally oblique (Pl. 1.5-6).

Tangential section—Xylem rays are homogeneous (Pl. 1·2,2a), about 63% uniseriate, 37% partly biseriate (in 250 counts); rays 1-35 cells high; 70% less than 10 cells, 20% 10-20 cells, seldom more than 30 cells (Fig. 3). The density of rays is about 55 per mm². The ray cells are circular to rectangular with rounded outline, isodiametric or slightly wider than high; when circular measuring 15-45 μ m in diameter, usually 30 μ m.

Etymology—The specific epithet is after the locality name of autonomous region 'neimongu' the Chinese phonetic alphabet of 'inner Mongolia'.

Holotype-Slides with catalogue No. HEW 169a-c.

Occurrence—Wuda, Alashanzuoqi, Inner Mongolia, China; Upper Shihhotse Formation, Kazanian Stage of Late Permian.

Discussion and Comparison—In China, study on fossil woods mostly followed an authoritative work of 'China Plant Fossils' (Gu & Zhi, 1974), according to which, the present species may be described under the widely described genus Dadoxylon. However, the present trends in fossil woods studies, it is preferable to include it in Araucarioxylon (more detail hereinafter).

The new species is similar to Zalesskioxylon rhodeanum comb. nov. In both the growth rings are not well marked; pits




PLATE 1

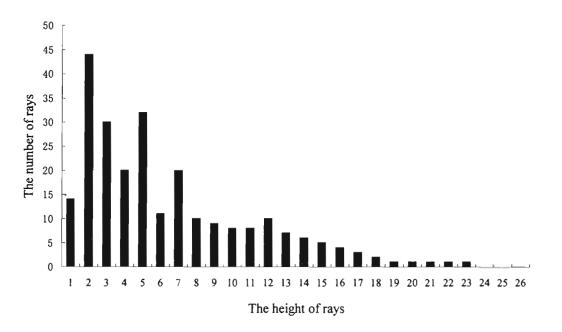


Fig. 3—Histograms showing the frequency distribution of the height of 250 rays of *Araucarioxylon neimongense* sp. nov. (The height is expressed as the number of cells in tangential longitudinal section, the same in the Figs. 4, 5).

on radial tracheid wall usually 2-4 seriate, rays mostly about 10 cells high, the horizontal wall of ray cells are of the same width or slightly wider than high, and much longer than high in the radial section; each ray cell spans 2-4 tracheids. However, two points of difference are considerable: 1. In *Zalesskioxylon rhodeanum* comb. nov. almost all of pits on tracheids are universally crowded in hexagonal form, while the present new species just partly do so; 2. The rays of *Zalesskioxylon rhodeanum* comb. nov. are uniseriate, rarely partly biseriate; while in the new species biseriate rays are not rare (more than 1/3), and furthermore, such a large proportion of biseriate rays may be treated as one diagnostic character of the new species among all known fossil woods in the Cathaysian flora.

Dadoxylon weaverense Maheshwari (1972) and D. lukugense Grambast (1960) also have a high percentage of biseriate rays, the former with 75% rays partially or wholly biseriate, 1-21 cells high; the latter one with 25% rays partially biseriate, 1-61 cells high; such that both are distinguished from the present new species.

ARAUCARIOXYLON WUDENSE sp. nov.


(Pl. 2.1-5; Pl. 3.1-6; Figs 4, 5)

Diagnosis—Growth rings poorly developed, radial pitting araucaroid, 1-3 seriate (triseriate uncommon); xylem rays about 60% uniseriate, 40% partly biseriate in 1-6 cells high or even more; 1-40 cells high; cross-field pits bordered, 1-9 (usually 2-5) in number. Resin canals absent; but xylem rays usually filled with dark material.

Description—The species is represented by a block of silicified trunks, where only the secondary wood is preserved. Growth rings can be discerned microscopically.

Transverse section—To the naked eye it shows very marked regular concentric circles of the growth rings, about 15 in number; outer one width 5 mm, inner one 2-3 mm. However, microscopically only several rings can just be carefully discerned. The early wood is much wider than the late wood, which is usually 3-4 tracheids wide (Pl. 2·1; Pl. 3·1); spring tracheids 50 μ m in diameter when circular, 50 x

←	PLATE 1 Araucarioxylon neimongense sp. nov.										
1.	Transverse section showing tracheids, xylem rays and a poorly developed growth ring (arrow). Cat. No. HEW 169a (slide of the holotype). x 50.	4.	bordered pits in alternate arrangement, partly crowded in hexago- nal form. Cat. No. HEW 169b (slide of the holotype). x 100. Radial section showing uni- to biseriate bordered pitting and the								
1-a.	Part of 1 in magnification showing the orderly arrangement of tracheids and the ray cells. x100.		form of the ray cells; pits separate, contiguous, or alternate, usually circular. The same slide with $3. \times 100$.								
2.	Tangential section showing uniseriate and partly biseriate xylem rays. Cat. No. HEW169c (slide of the holotype). x 50.	5, 6.	The bordered cross-field pits, 2-9 in number. At the lower part of 6, circular uncrowded pits can be observed. The same slide of HEW								
2a. 3.	Part of 2 in magnification showing the form of ray cells. x 100. Radial section through the secondary xylem showing multiseriate		169b. 5, x 200; 6, x 400.								



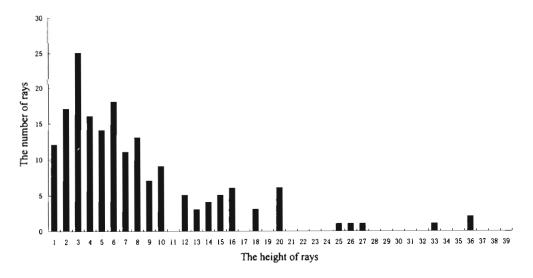


Fig. 4—Histograms showing the frequency distribution of the height of 200 rays of Araucarioxylon wudense sp. nov. (Holotype)

 $60 \,\mu\text{m}$ when elliptical or $15 \times 60 \,\mu\text{m}$ when rectangular; autumn tracheids circular, $25 \,\mu\text{m}$ in diameter, or rectangular with rounded outline, $25 \times 35 \,\mu\text{m} \sim 25 \times 50 \,\mu\text{m}$ in dimension. Xylem rays and some tracheids are filled with black material, which may be related to resin. On the whole, tracheids in this section are mostly rectangular or elliptical in shape and seem to be arranged in an orderly fashion.

Radial section—The radial pitting is of the characteristic araucaroid type (Pl. 2.3; Pl. 3.3). The pits are usually uniseriate and biseriate, occasionally triseriate. They are usually alternate and hexagonal when 2-3 seriate, sometimes still circular; when uniseriate, pits are mostly contiguous, circular, or flattened by contact, rarely separate; pit pores circular or elliptical, whose larger diameter is horizontal or oblique. In favorable cases the cross-field pits can be seen clearly (Pl. 2.4, 5; Pl. 3.4-6), bordered, 1-9 in number, mostly 2-6, elliptical, separate and disordered or horizontally aligned; ray cells trapezoidal, measuring about 25 x 240 µm, mostly 8-10 times longer than high; normally one cell spans 3-5 tracheids. Pits when circular 8-13 µm in diameter, when elliptical or hexagonal 10-13 x 15-18 µm; pit pore when circular, with its diameter 1/3 length of the pit itself; when elliptical with the large diameter 1/2, small diameter 1/3 of pit itself; the radial walls of tracheids measure 10-13 µm in thickness.

Tangential section—Xylem rays are homogeneous (Pl. 2·2,2a; Pl. 3·2,2a) and mainly uniseriate, nearly 40% (in 200 counts) are partly biseriate for 1-8 cells or even more; 1-36 cells high, average 8 cells, mainly 1-10 cells; 10-20 cells are not unusual, and occasionally more than 30 cells high, as could be evidenced by a statistical analysis of the height of rays in 200 counts shown in Figs 4-5. Rays vary from 50 to 1480 μ m in height, with an average height of 270 μ m; ray cells are normally rectangular with rounded outline, 30 x 45 μ m when uniseriate, while biseriate ray cells are a little smaller, 20~25 μ m in diameter. Generally, ray cells are 10-50 μ m high, average 20 μ m; 10-50 μ m in breadth, average 30 μ m. The density of rays is 22 per mm².

There are no pits and spiral thickenings on the tangential walls of the tracheids, but the bordered pits in the radial walls are clearly visible in this section.

No resin canals were observed although the ray cells and some tracheids are filled with dark material, possibly of resinous in nature.

Etymology—The specific epithet is after the name of the locality 'wuda', the Chinese phonetic word for the small town. *Holotype*—Slides with catalogue No. HEW 170a-c


Paratype-Slides with catalogue No. HEW 166a-c.



PLATE 2 Araucarioxylon wudense sp. nov. (Holotype)

3

- Transverse section showing the faint growth ring with breadth of 3-4 rays of tracheids (arrow), and the transition from the late to early wood. Cat. No. HEW 170a (slide of the holotype). x 50.
- Tangential section of the secondary wood showing the form of xylem rays; ray cells are filled with dark substance. Cat. No. HEW 170c (slide of the holotype). x 50.
- 2a. A part of 2 in magnification showing the uni- to partly biseriate xylem rays, and the unpitted tangential walls of tracheids. x 100.
- Radial section showing the form of bordered tracheids pits, uni- to biseriate, contiguous, alternate and rarely separate; crowded in hexagonal form or not. Cat. No. HEW 170b (slide of the holotype). x 100.
- 4, 5. Radial section showing the bordered pits in cross-field, 2-5 in number. At some places the pits appear to be filled with dark material (arrow). The same slides with 3. 4, x 200; 5, x 400.



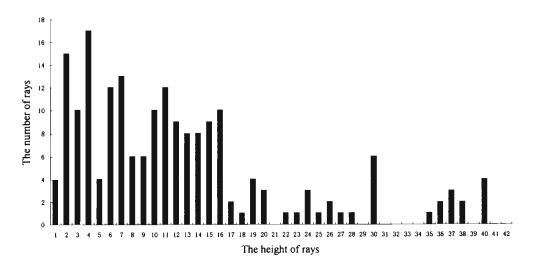


Fig. 5—Histograms showing the frequency distribution of the height of 200 rays of Araucarioxylon wudense sp. nov. (Paratype).

Occurrence—Wuda, Alashanzuoqi, Inner Mongolia, China; Upper Shihhotse Formation, Kazanian Stage of Late Permian.

Comparison—The new species could be definitely distinguished from the previous known fossil woods in the Cathaysian flora by the presence of nearly 40% partly biseriate rays. The rays of those known species are all uniseriate, and rarely partly biseriate. Particularly, it is necessary to point out that although *Araucarioxylon neimongense* sp. nov. is also characteristic for nearly 40% (accurately 37% in 250 counts) of partly biseriate xylem rays, the present new species differs from *Araucarioxylon neimongense* sp. nov. in three critical points: (1) it has less (1-2, occasionally 3) seriate of radial pits than the former (1-5, mostly 2-4 seriates); (2) its rays more than 30 cells high are not uncommon, while the ray height of *Araucarioxylon neimongense* sp. nov. seldom reach 30; (3) its density of rays is 22 per mm², considerably lower than that of *Araucarioxylon neimongense* sp. nov. (55 per mm²).

Dadoxylon chandaensis Chitaley (1949), is similar to the present species in radial pits 1-2 seriate (rarely 3 seriate), rays 1-2 seriate, 1-33 cells high; but considerably different from the present one in the simple cross-field pits and the appearance of pits in tangential wall of tracheids.

D. sahnii Singh (1958) is comparable with the present species in 1-2 (rarely 3) seriate pits in radial wall of tracheids; rays 1-2 seriate, height may reach 39 cells; but can be distinguished by lack of 1-2 cells high rays and the simple cross-field pits.

Remarks—The paratype has a little difference from the holotype in the generally higher rays (see Figs 4-5), and the comparatively fewer rays partly biseriate in 6-8 cells. Nevertheless, they show a close affinity with each other in such critical aspects as: (1) black material filled rays and part of tracheids; (2) the form and arrangement of tracheid pits; (3) Numbers of bordered cross-field pits; (4) density of rays; so that the limited differences could be treated as infraspecific variations.


?ARAUCARIOXYLON sp.

(Pl. 4·1-6)

Description—The specimens include several pieces of trunks found in the locality and stratigraphical horizon of the former new species, with only secondary wood preserved, with catalogue No. HEW 165a-c. Growth rings are well marked.

←-	- PLATE 3 Araucarioxylon wudense (Paratype)							
1	Transverse section showing the form of tracheids and dark mate- rial-field rays. A zone of slightly diminished diameter of 3-4 rays of tracheids might mark the poorly developed growth ring. Cat. No. HEW 166a x 50.	3.	walls can be observed. x 100. Radial section showing the uni- to biseriate pits of the tracheids. contiguous, alternate and circular or crowded in hexagonal form. Cat. No. HEW 166b, x 100.					
2.	Tangential section showing the form of xylem rays, which are filled with black material. Cat. No. HEW 166c. x 50	4, 5, 6.	Radial sections showing cross-fields. There is 1-6 (usually 2-4) bordered pits in each cross-field. At some places, the pits appear to					

2a. A part of 2 in magnification showing uni- to partly biseriate xylem rays and the unpitted tangential wall of tracheids; the pits on radial 5, 6. Radial sections showing cross-fields. There is 1-6 (usually 2-4) bordered pits in each cross-field. At some places, the pits appear to be filled with black substance (arrow). The same slide with 3. 4, x 400; 5, 6, x 200.



The secondary wood was deformed and can not be cut in a well-defined tangential or radial section.

Transverse section—Growth rings relatively well marked (Pl. 4·1), particularly the inner two, with a width of 2 mm each; one branch trace is present and filled with dark material (Pl. 4·2), which may be resinous in nature, and in some cases, certain spiral thickenings could be seen. Tracheids fairly irregular, circular, elliptical, rectangular or polygonal with rounded outline.

There is a well-marked transition from the early wood to the late wood; circular tracheids normally have diameter of 55 μ m in the early wood, and 30 μ m in the late wood.

Tangential and radial sections—Due to poor preservation and distortion, the tangential and radial sections are not clear. Nevertheless the following characteristics may be seen: tracheid pits only occur on radial walls, mostly uniseriate, others biseriate; when uniseriate, usually contiguous, sometimes separate; when biseriate, alternate in arrangement; circular or crowded in hexagonal form; the circular ones have a diameter of 13-15 µm, and usually uniseriate pits are a little larger than biseriate ones. Sometimes pit pores are very small, when circular, diameter only 1/5-1/6 of the pit itself. Xylem rays are homogeneous (Pl. 4.3), uniseriate, rarely partly biseriate for one or two cells. 2-15 cells high, mostly 2-6, and usually wider than high, but this may be ascribed to the fact that the section is not strictly tangential. The density of the rays is 30 per mm². Ray cells are radially rectangular, with a height 30-40 µm, length 125-200 µm; in favorable cases, radially spiral thickenings on the tracheids of a branch could be seen (Pl. 4·2,5a); cross-fields are not clearly seen.

Discussion and comparison—Fossil woods where a pith and primary xylem are unknown generally are described in three genera, viz., Araucarioxylon, Zalesskioxylon and Protophyllocladoxylon, on the basis of different cross-field pits. Due to the uncertain character of cross-field pits, the species may also be described in Zalesskioxylon or Protophyllocladoxylon. It has been provisionally put under Araucarioxylon due to its similarities with Lepekhina's Araucarioxylon sp. from Upper Permian of Kuznetsk Basin (Lepekhina, 1972) in the well marked growth ring, dark or brown substance-filled xylem rays and their height, as well as their uniseriate rays size. However, they are not identical in

the radial wall of tracheids can be seen. Cat. No. HEW 165c, x 50.

the density of rays (Lepekhina's *Araucarioxylon* sp. has only 7 per mm²). Furthermore, both of their cross field are unknown.

To a certain extent, *Chapmanoxylon ? teilhardii* (Sze) comb. nov. is similar to the present species in the arrangement of tracheid pits, lower rays and well-marked growth rings. In the present species, however, xylem rays are filled with abundant dark material of a resinous nature. Additionally, its cross-field pits are uncertain.

In addition, comparing with Araucarioxylon laoshidanense, which was recently recognized from the current locality, all of the present three species only have alternate pits on radial tracheid wall, while those of A. laoshidanense are mixed, mostly alternate but sometimes opposite. Meanwhile, apart from the unknown cross-field pits on Araucarioxylon sp., the cross-field pits of A. laoshidanense are remarkably less than those of A. neimongense sp. nov. and A. wudense sp. nov.

TAXONOMIC CONSIDERATIONS: ON THE PALAEOZOIC ARAUCAROID WOODS IN THE CATHAYSIAN FLORA

Among the remarkable four distinctive floras, namely, Angaran, Eurammerican, Gondwanan and Cathaysian flora on the Palaeozoic earth, Cathaysian flora is the one in which fewest fossil woods are recorded. By far, total 20 species have been reported' formally (see Fig. 8), and all were distributed over China. Particularly, the araucaroid woods in which are mostly included in Dadoxylon sensu lato in last several decades, according to the authoritative work of Gu and Zhi (1974), in which the Dadoxylon was defined as (p. 161 in Chinese): radial pits of tracheids bordered; oblate or elliptical when uniseriate; when biseriate or multiseriate, alternate in arrangement, mostly crowded in polygonal form, occasionally separate in circular shape. Xylem parenchymous, cell absent, rare, or replaced by tracheids containing resin; xylem rays uniseriate, rarely biseriate. The horizontal and tangential wall of tracheids smooth; pits in cross-field simple or bordered, 1-

* Halle T.G. 1935, stems of *Walchia* were reported from Nanshan in Gansu, but anatomically indeterminable.

\leftarrow	PLA ?Araucari	TE 4	sp.
1.	Transverse section showing the form of tracheids and xylem rays. One well marked growth ring is observed. Cat. No. HEW 165a. x 70.	4.	Radial section of the secondary wood through xylem rays showing the form of tracheids. Uniseriate pits are mostly seen; crossfields are uncertain. Cat. No. HEW 165b. x 100.
2.	Transverse section showing a branch trace filled with dark mate- rial. In favorable case, spiral thickenings on the horizontal wall of the ray cells can be seen (arrow). The same slide with 1, x 50.	5.	Radial section showing a branch trace. Generally, it looks like a xylem ray, but differ in a transitional zone to tracheids (arrow). The same slide with 4. x 50.
3.	Tangential section showing the uniseriate (rarely partly biseriate) rays with several cells of height; tangential wall is unpitted; pits on	5a.	A part of 5 in magnification showing the spiral thickenings on the radial wall of the tracheids in the branch $x = 200$.

Species *	Pith	•	Pits in radical tracheidal walls	Xylem rays	Cross-field pits	Locality	Horizon	Grow ring	th Reference
<i>Chapmanoxylon ?</i> <i>teilhardii</i> (Sze) comb.nov.	lcm diameter. contiguous parenchymatous	endarch (?)	biseriate, occasionally uni- or triseriate, contiguous or separate, alternate	homogeneous, uniseriate, 1-6 (rarely more than 8) cells high	3-6, simple (?)	Datong	Upper Shihhotse Fm.	+++	Sze.1934; Gu & Zhi.1974
<i>Chpamanoxylon ?</i> <i>taiyuanensis</i> (Li) comb. nov.	2-3 mm diameter solid	r, endarch	1-2 seriate	uniseriate, rarely partly biseriate, 1-14 cells high	1-2.	Taiyuan	Taiyuan Fm.	+	Li. 1986
<i>Cordaioxylon sahnii</i> (Hsu & Bose) com.nov.	septate. 17/cm	uncertaii	n I-2 (occasionally 3) seriate, alternate	homogeneous, uniseriate, rarely partly biseriate, 1-10 (usually 1-4) cells high, 43 per mm ²	1-4 (usually 1), bordered	Taiyuan	Taiyuan Fm. Shanxi Fm.	×	Hsu & Bose. 1952; Gu & Zhi.1974
C houtouguense (Zhang & Zheng) comb. nov.	septate, 5-6/cm. parenchymatous and stone cells	endarch	1-3 (rarcly 4) scriate, alternate (araucaroid)	uniseriate, rarely partly biseriate, 1-3 cells high	3-5, simple				
Araucarioxylon leei (Sze) comb. nov.			uniseriate rarely biseriate	uniseriate, rarely partly biseriate, 1-22 (average 6) cells high	1, small, bordered	Yaoxian	Shichiefeng Fm.	+	Szc, 1952: Gu & Zhi, 1974
Araucarioxylon yichuanense Yao Liu & Zhang			1-4 (usaully 2-3) seriate, contiguous or separate, alternate (araucaroid)	homogeneous, rarely partly biseriate, 1-21 (average 5) cells high, ray cells 103 per mm ²		Yichuan	Taiyuan Fm.	+	Yao <i>et al.</i> , 1994
A <i>raucarioxylon</i> Iaoshidanense Wang Hu & Cui			1-4 (commonly 2 or 3) seriate, mostly alternate but sometimes opposite	uniseriate, sometimes partly biseriate: 2-39 (mainly 3-5) cells high	1-4 (commonly 1, rarely 2-4), bordered	Wuda	Taiyuan Fm.	×	Wang <i>et al.</i> , 2000
Araucarioxylon neimongense sp. nov.			1-5 seriate (most 2-4), contiguous or separate, alternate (araucaroid)	homogeneous, 37% partly biscriate, 1-35 cells high, rays 55 per mm ²	1-7 (usually 3-5), ² bordered	Wuda	Upper Shihhotse Fm.	+	the present paper
Araucarioxylon wadense sp. nov.			1-3 (usually1-2) seriate, contiguous or separate, alternate (araucaroid)	homogeneous, 40% partly		Wuda	Upper Shihhotse Fm.	+	the present paper
4. sp.			l-2 seriate, contiguous or separate, alternate (araucaroid)	homogeneous, rarely partly biseriate, 2-15 (mostly 2-6) cells high, 30 per mm ²	uncertain	Wuda	Upper Shihhotse Fm.	++	the present paper
Zalesskioxylon rhodeanum Goepp. comb. nov. (species from China)			2-4 (occasionaly 1) seriate, alternate	homogeneous, uniseriate, sometimes partly biseriate, 1-20 (mostly 1-12) cells high		Taiyuan. Yangquan, Jingxing, Laiwu, Hulustai	Permian (no more detail position)	×	Gu & Zhi, 1974: Gothan & Sze, 1933

Species	Pith		Pits in radical tracheidal walls	Xylem rays	Cross-field pits	Locality	Horizon	Grow ring	th Reference
Zalesskioxylon ningwuense (Chang Zhang & Zhao) comb. nov.		1-2 (rarely 3)	seriate, alternate or sub-opposite (araucaroid)	uniseriate, rarely partly biseriate, 1-14 cells high, rays 17 per mm ²	I-6. simple	Ningwu	Taiyuan Fm.	+	Chang <i>et al.</i> , 1993
Zalesskioxylon yimaense (Yao Liu & Zhang) comb. nov.		- /	uniseriate, sometimes biseriate (araucaroid)	homogeneous, uniseriate, rarely partly biseriate, 2-31 (average 9) cells high ray cells 178-222 per mm ²	2-3), simple	Yima	Shichiefeng Fm.	+ +	Yao <i>et al.</i> , 1994
<i>Z. xiuqiense</i> (Zhang & Zh comb. nov.	eng)		1-5 (usually 3-4) seriate	uniseriate, rarely partly biseriate, 2-10 cells high	7-15, simple				
Dadoxylon. sp. D. sp.						Jingyuan Pingding -shan	Hongtuwa Fm. Upper Shihhotse Fm.	× ++	Tian <i>et al.</i> , 1995 Sze, 1954
Protophyllocladoxylon henanense Yao Liu & Zhang			uniseriate, sometimes biseriate (araucaroid)	homogeneous, uniseriate, rarely partly biseriate (33%), 1-40 (average 12) cells high, ray cells 214 per mm ²	l (rarely 2), simple	Pingding -shan	Shanxi Fm.	×	Yao <i>et al.</i> , 1994
Shanxioxylon sinense Tian & Wang	9 mm diameter, septate, parenchymatous and chambered	stem endarch. leaf trach mesarch	1-3 (usually 2) seriate	uniseriate, 1-9 (usually 3-4) cells high	uncertain	Taiyuan	Taiyuan Fm.	×	Tian & Wang, 1987
S. <i>taiyaunense</i> Tian & Wang	12mm diameter, parenchymatous and chambered	stem	biseriate, alternate	uniseriate, 1-18 (usually 4-5) cells high	1-4 in number	Taiyuan	Taiyuan Fm.	×	Tian & Wang, 1987
^P ennsylvanioxylon tianii Fian & Wang	4mm diameter, parenchymatous and chambered	stem endarch, leaf trach endarch	multiseriate, alternate	uniseriate, 1-4 cells high	uncertain	Taiyuan	Taiyuan Fm.	+++	Tian & Wang, 1987
P. cf. nauertianum						Zhaozhua Yanzhou	ng, Taiyuan Fm.	×	Wang, 1989
Szeioxylon xuzhouense Wang Jiang & Qin			2-5(usually 3-4) seriate, alternate or rarely sub- opposite (araucaroid)	uniseriate, partly biseriate is not unusual, 1-45 (usually 2-8) cells high, ray tracheids present	2-4 bordered (cupressoid)	Xuzhou	Taiyuan Fm.	×	Wang <i>et al.</i> , 1994
Platyspiroxylon cf. heteroparenchymatosum Greguss				ing instances proton		Liulin	Shichiefeng Fm.	++	Wang, 1985

WANG-PERMIAN WOOD FROM INNER MONGOLIA, NORTH CHINA

x = absent; + = present but not very clear: ++ = present and remarkable; +++ = present and very distinct.

.

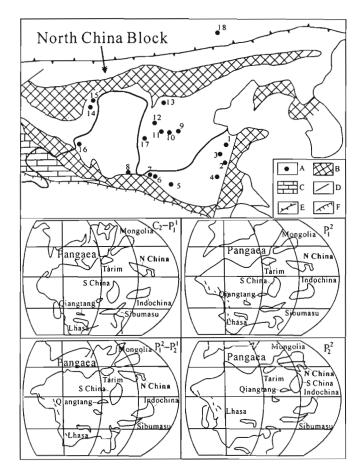


Fig. 6— Localities of Palaeozoic fossil wood in the N China Block (Base map after Zhang Hong, 1991), and the block's drifting process in the Palaeotethys. (Base map after Wang Yue, 1998) (Locality 18, i.e. Xiwuzhumuqi is not on this block, shown on the sketch map because of being referred in the text.)

A. Locality of fossil woods, primarily distributing on Land sediment; B. Denuded zone; C. Marine deposit; D. Shove fault formed at later stage; E. Zone of block juncture or block subduction at later stage. Localities: Shandong: 1. Laiwu, 2. Zhaozhuang, 3. Yanzhou; Jiangsu: 4. Xuzhou; Henan: 5. Pingdingshan, 6. Yichuan, 7. Yima: Shaanxi: 8. Yaoxian; Hebei: 9. Jingxing; Shanxi: 10. Yangquan, 11. Taiyuan, 12. Ningwu, 13. Datong, 17. Liulin; Inner Mongolia: 14. Hulustai, 15. Wuda; Gansu: 16. Jingyuan.

15 in number. Furthermore, it was remarked that as a form genus, *Dadoxylon* might include fossil woods possibly belonging to Cordaitopsida, Lebachiaceae and Araucariaceae of Coniferae; and one specimen without definite systematic affinity could be designated in this genus, if only it takes the possession of the above mentioned characteristics. Such a wide meaning of *Dadoxylon* distinguishing neither woods with or without pith and primary xylem, nor type of cross-field pits, actually makes it a wide group of woods rather far from being a closely defined genus of woods.

Such a situation is however, widely prevalent and the taxonomy of Palaeozoic woods is fairly confusing. Opinions on the taxonomy of araucaroid woods vary, and each view has a group of supporters. There have been many studies attempting to improve (e.g., Zheng, 2000; Prasad, 1982; Lepekhina & Yatsenko, 1966; Greguss, 1961; Seward, 1917, 1919; Gothan, 1905; Zeiller, 1900, and other authors), among which, the latest suggestions of Pant and Singh (1987) is comprehensively advisable: Dadoxylon should be replaced by a new proposed Genus Chapmanoxylon, because " its widely recognized generitype, Dadoxylon withamii (Lindley & Hutton) Endlicher; has been transferred to Pitys (Pitus) Witham, by Goeppert (1881) on account of its mesarch primary xylem and manoxylic secondary wood with multiseriate xylem rays and a wide pith (the pith and primary xylem of this wood were neither mentioned by Lindley & Hutton, 1831, nor by Endlicher 1847; but Scott, 1902 described it as having a wide pith and mesarch primary xylem)", and therefore Dadoxylon should be rejected.

The present author agrees with Pant and Singh's recommendation on the point of the classification and taxonomy of araucaroid woods. It is quite beyond the scope of the present paper to provide their suggested system in detail, but it may be summarized as follows (Pant & Singh, 1987, p. 69) (Fig. 8):

It is in accordance with this system of classification and taxonomy of araucaroid woods, that the present species are identified. In addition, with respects to the simple system, the known Palaeozoic araucaroid woods in China, actually can get the following assignment, and certain new combinations are recognized:

Protophyllocladoxylon Krausel, 1939

P. henanense Yao Liu & Zhang,

Araucarioxylon Kraus, 1870

Araucarioxylon leei (Sze) comb. nov.

Araucarioxylon yichuanense Yao, Liu & Zhang

Araucarioxylon laoshidanense Wang, Hu & Cui

Araucarioxylon neimongense sp. nov.

Araucarioxylon wudense sp. nov.

Araucarioxylon sp.

Zalesskioxylon Lepekhina & Yatsenko, 1966

Zalesskioxylon xiuqiense (Zhang & Zheng) comb. nov. Zalesskioxylon yimaense (Yao, Liu & Zhang) comb. nov. Zalesskioxylon ningwuense (Chang, Zhang & Zhao) comb. nov.

Zalesskioxylon rhodeanum Goepp. comb. nov. (the species found in China)

Chapmanoxylon Pant and Singh, 1987

Chapmanoxylon ? taiyuanense (Li) comb. nov.

Chapmanoxylon ? teilhardii (Sze) comb. nov.

Cordaioxylon Grand'Eury 1877

Cordaioxylon sahnii (Hsu & Bose) comb. nov.

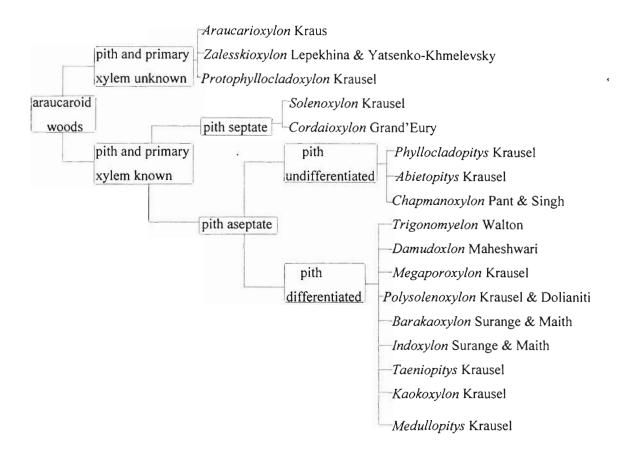


Fig. 8-After Pant & Singh (1987, p 69).

Cordaioxylon houtouguense (Zhang & Zheng) comb. nov.

On the above-recognized new combination the following explanation is necessarily referred:

Previously, Araucarioxylon leei (Sze) comb. nov., Zalesskioxylon xiuqiense (Zhang & Zheng) comb. nov., Zalesskioxylon ningwuense (Chang, Zhang & Zhao) comb. nov. and Zalesskioxylon rhodeanum Goepp. comb. nov. (the species found in China) were described in Dadoxylon. Their pith and primary xylem are entirely unknown, and they are here reassigned respectively to Araucarioxylon because of the bordered cross-field pits. and to Zalesskioxylon for having simple cross-field pits. Zalesskioxylon yimaense (Yao, Liu & Zhang) comb. nov. was included in Araucarioxylon, since its pith and primary xylem are unknown, but it has simple crossfield pits, and is accordingly transferred here under Zalesskioxylon.

Chapmanoxylon ? taiyuanense (Li) comb. nov., Chapmanoxylon ? teilhardii (Sze) comb. nov., Cordaioxylon sahnii (Hsu & Bose) comb. nov., and Cordaioxylon houtouguense (Zhang & Zheng) comb. nov. were all described as Dadoxylon in previous study, their piths and primary xylems are all known. On one hand, the former two ones have solid (aspetate) piths and endarch primary xylem, which are the general characters of *Chapmanoxylon*; on the other hand, with respect to Pant and Singh's initial aim (Pant & Singh, 1987, p. 70) was to propose this genus for woods which had remained under the name *Dadoxylon*, they are transferred to *Chapmanoxylon*, and furthermore, the cross-field pits of these two species are not certainly numerous and bordered (Fig. 1), which is one of the general features of *Chapmanoxylon*, so that its not surely right to put them in *Chapmanoxylon*, and they should be tentatively treated as doubtful species of the genus.

The later two species, namely *Cordaioxylon sahnii* (Hsu & Bose) comb. nov. and *Cordaioxylon houtouguense* (Zhang & Zheng) comb. nov. have septate piths, so that they accord with the critical general feature of *Cordaioxylon* Grand'Eury and *Solenoxylon* Kräusel. However, as Pant and Singh (1987, p. 69) pointed out, *Solenoxylon* is from the Lower Gondwanas of South West Africa. It shows a large pith with horizontal layers of pith cells and endarch primary xylem. *Cordaioxylon* is northern and its primary xylem may be separated from the secondary xylem by parenchymatous cells

or lie adjacent to it. Obviously, it's reasonable to put these two species, which were previously described as *Dadoxylon*, into *Cordaioxylon*.

PALAEOCLIMATOLOGICAL SIGNIFICANCE: INTERPRETATION ON PALAEOZOIC CLIMATIC CHANGE OF NCB IN THE LIGHT OF FOSSIL WOODS

It is well known that the growth rings in trees generally are the reflection of the fluctuation of climatic conditions. Those in tropical seasonless low latitude zones normally form uninterrupted secondary xylem, whereas those in the savanna belt of the tropics may form faint growth rings, while in seasonal middle-high latitude zones, distinct growth rings usually occur. Although a growth ring might be produced under certain abnormal environmental condition, and even in many plants of northern hemisphere zones, growth rings are produced under all conditions of growth (Esau, 1953), it is widely regarded in palaeobotany as important evidence of climatic conditions (Chaloner & Creber, 1973; Creber & Chaloner, 1984). A good example is the presence of growth rings of the late Permian fossil woods in the Eurammerican and Cathaysian floristic Province have been proved not exceptional but closely connected with the aridization of the climate (Yao et al., 1994).

There are 20 species of fossil woods in total so far on the NCB, they are given in Fig. 7, their localities are shown in Fig. 6, and for stratigraphic position see Fig. 2.

It must be too speculative to interpret the palaeoclimate of the NCB merely based on the state of growth rings in such a large number of fossil woods. However, the development of growth rings generally agreeing with the palaeoclimatic conditions is evidenced by other geological studies and essentially of significance of our attention.

During the Permo-Carboniferous time, the NCB was an isolated island (Fig. 6) in the Palaeotethys. Together with the Yangtze, Jiangnan and Qiangtang blocks, it constituted the Cathaysian Composite Land (Lin, 1989), or so called Cathaysian Landmass Group (Li *et al.*, 1995), which may be regarded as the cradle of the Cathaysian flora. Throughout late Palaeozoic, it experienced a process of northward drifting (Ziegler *et al.*, 1997; Wang *et al.*, 1998, Wang, 1998).

In the late Carboniferous, the whole body of NCB was in a tropical seasonless low latitude zone, and the Cathaysian flora was in its early stage of evolution (Fig. 2; Li, 1997). *Dadoxylon* sp. in this stage from Hongtuwa Formation (= Penchi Formation in N China, about the age of Namurian) in Jingyuan, Gansu, produced uninterrupted secondary xylem.

Approximately in the interval from Stephanian to Asselian (Taiyuan Formation, Fig. 6, C_3 - P_1), its main body might enter into the savanna belt of the tropics, therein middle stage Cathaysian flora developed (Li, 1997). Since there was no

remarkable deficiency of water supply, most woods, including Szeioxylon xuzhouense, Shanxioxylon sinense, S. taiyuanensi, Araucarioxylon yichuanense, Cordaioxylon salinii, Pennsylvanioxylon cf. nauertianum did not form growth rings; Zalesskioxylon ningwuense, Chapmanoxylon taiyuanensis, presented indistinct ones; Pennsylvanioxylon tianii is interesting for its distinctive growth rings, and this could be the result not of the climatic condition, but of its special living environment in arid high land (Tian & Wang, 1987). Generally, judging from the body-arrangement of the NCB in this stage (Ziegler et al., 1997; Wang, 1998; Fig. 6), as far as such fossil localities as Xuzhou, Yichuan, Zhaozhuang, Yanzhou, Taiyuan and Ningwu were concerned, it is evidenced that the further northward a locality was situated, the more clearly defined its growth rings became. Such a tendency is in agreement with the trend of climatic change along latitudes.

Entering the age from Sakmarian to Artinskian (Shanxi Formation, Fig. 6, P₁²), the NCB kept its slowly northward continuous movement. The Protophyllocladoxylon henanense from Pingdingshan and Cordaioxylon saluii from Taiyuan all produced uninterrupted secondary wood, showing the main body of NCB might have been still located in the middle-low latitude zone. On the other hand, Zalesskioxylon xiugiense and Cordaioxylon houtouniaoense without growth rings occurred from the present Xiwuzhumuqi of Inner Mongolia, and this might represent the southern edge of Angaran land (Zhang & Zheng, 1984), which was neighbouring to the north of NCB. The absence of growth rings may also provide evidence about the NCB not drifting away from low latitude zone. Such a long stay in tropical zone was favourable to the development of Cathaysian flora, with certain typical Cathaysian elements, e.g., Lepidodendron oculus-felis. Lobatannularia sinensis, Tingia hamaguchii, Emplectopteridium alatum, Emplectopteris triangularis flourishing (Fig. 2).

In such a gradual northward movement, certainly a position geographically more northern would get rid of low latitude zone more earlier. From Kungurian to Kazanian age (Fig. 6, P₁²-P₂¹, Lower and Upper Shihhotse Formation), the Cathaysian flora reached acme. The representative elements of the Cathaysian flora, such as Lobatannularia heianensis, L. ensifolia, Gigantonoclea lagrelii, G. hallei and Fascipteris were flourishing well. Datong and Wuda probably had moved into middle latitude zone, resulted in the appearance of poorly developed growth rings of Araucarioxylon neimongense sp. nov. and Araucarioxylon wudense sp. nov., and even well marked ones of Chapmanoxylon ? teihardii and Araucarioxylon sp. Until the end of Tatarian age (uppermost Upper Shihhotse Formation), the southern edge of NCB started entering into middle latitude zone, one petrified Dadoxylontype fossil wood from Pingdingshan (Sze, 1954) produced growth rings obviously.

There were three species in Shichienfeng Formation (Fig. 6, P_2^{2}), namely Araucarioxylon leei, Zalesskioxylon yimaense and Platyspiroxylon cf. heteroparenchymatosum Greguss, respectively from Yaoxian, Yima and Liulin. They universally formed growth rings, indicating the NCB most probably had reached the arid zone of the Northern Hemisphere, so that vegetation therein was under the periodic deficiency of precipitation. As a result, the Cathaysian flora was subjected to living under new climatic conditions, and inevitably at last the events of community extinction set in. From then on, the palaeophytogeography of the NCB remarkably changed (Wang, 1985, 1989; Li, 1997; Wang et al., 1998).

Acknowledgements—The author wishes to thank Wu XiuYuan, Nanjing Institute of Geology and Paleontology, Academia Sinica., who provided these researched specimens, and Tian Baolin, Beijing Graduate School, China University of Mining and Technology, for his critical reading of the Chinese manuscript. Besides, the author is greatly indebted to Marion Bamford, Bernard Price Institute for Palaeontological Research, University of Witwatersrand, South Africa, for her kind help in both the English writing and fossil wood identifications. The author also wishes to acknowledge financial assistance from Foundation of Innovation and LPS (Grant No. 003102) in Nanjing Institute of Geology and Paleontology, Academia Sinica, and partly from CSF (Grant No. 49872009).

REFERENCES

- Chaloner WG & Creber GT 1973. Growth rings in fossil woods as evidence of past climate. *In* Tarling DH & Runcorn SK (Editors)—Implications of Continental Drift to the Earth Sciences: 425-437. Academic Press, London.
- Chang Jianglin, Zhang Zhengxi & Zhao Xiuming 1993. A new species of fossil gymnosperm wood of Taiyuan Formation in Ningwu, Shanxi. Shanxi Geology 8 : 127-130 (in Chinese with English abstract).
- Chitaley SD 1949. On a new species of *Dadoxylon*, *D. chandaensis* sp. nov. from the District Chanda, CP Journal of Indian Botanical Society 28 : 171-180.
- Creber GT & Chaloner WG 1984. Influence of environmental factors on the wood structure of living and fossil trees. Botanical Review 50 : 357- 448.
- Endlicher S 1847. Synopsis Coniferarum. Sangalli (St. Gallen).
- Esau K 1953. Plant anatomy, John Wiley & Sons, Inc. New York: Chapman & Hall, Ltd. London. 246p.
- Goeppert HR 1881. Revision meiner Arbeiten über die Stamme der fossilen Coniferen, insbesondere der Araucariten, und ?ber die Descendenzlehre. Bot. Centralblatt 5 (13): 393-406.
- Gothan W 1905. Anatomie lebender und fossiler gymnospermenholzer. Abh. K. Preuss. Geol. Landesant, N.F. 44: 108.
- Gothan W & Sze HC 1933. ?ber fossile Holzer aus China. Mem. Nat. Res. Inst. Geol. Acad. Sin. 13: 87-104.
- Grambast L 1960. Etude d'un *Dadoxylon* permien du Congo belge et remarques sur les *Dadoxylon* permocarboniferes des territoires a flore de Gondwana. Ann. Mus. Roy. Congo. Belge. (Sci. geol.) 30(8):1-22.
- Grand'Eury FC 1877. Flore carbonifere du Department de la Loire et du centre de la France. Acad. Sci.Inst. France Mem. 24: 1-624.

- Greguss P 1961. Permische fossile Holzer aus Ungarn. Palaeontographica 109B: 131-146.
- Gu & Zhi 1974. Chinese plant fossils, Palaeozoic plants from China, I. Sci. Press, Beijing, 277p. (in Chinese)
- Halle TG 1935. On the distribution of the Late Palaeozoic floras in Asia. Geogr. Ann. (Sven Hedin Anniversary Volume), Stockholm, p.109.
- Hsü J & Bose MN 1952. On a new Cordaitean Stem. *Cordaites* sahnii, from Central Shansi, China. Palaeobotanist 1: 241-244.
- Kraus G 1870. In: Schimper WP (Editor)—Traite de Paleontologie vegetable ou la Flore du Monde primitif dans ses rapports avec les formations geologique et la Flore du monde actuel. 2: p.381. J. B. Bailliere, Paris,
- Krausel R 1939. Ergebnisse der Forschungsreisen Prof. E. Stromer's in den Wusten Agyptens. 4. Die fossilen Pflanzen Agyptens. Abh. Bayr. Akad. Wiss. M.-N., Abt. (NF) 47 : 1-140.
- Lepekhina VG 1972. Woods from Paleozoic pycnoxyle gymnosperms with special reference to North Eurasia representatives. Paleontographica 138 B : 44-106.
- Lepekhina VG & Yatsenko-Khmelevsky AA 1966. Classification and nomenclature of woods of Palaeozoic pycnoxylic plants. Taxon 15 : 66-70.
- Li Xingxue 1997. The origin, evolution and distribution of the Cathaysian flora in East Asia. Acta Palaeontologia Sinica 36 : 411-422 (in Chinese with English abstract).
- Li Xingzhen, Xu Xiaosong & Pan Guitang 1995. Evolution of the Pan-Cathaysian Landmass Group and eastern Tethyan tectonic domain. Lithofacies and Palaeogeography 15 · 1-13 (in Chinese with English abstract).
- Li Zhongming 1986. On the anatomy of *Dadoxylon taiyuanensis* sp. nov. Acta Botanica Sinica 28: 555-558 (in Chinese with English abstract).
- Lin Jinlu 1989. Position of Chinese blocks in a Late Carboniferous world map. *In*: C.R.X1 International Congress on Stratigraphy & Geology of Carboniferous, 4 : 231-236.
- Lindley J & Hutton W 1831. The fossil flora of Great Britain, 1.James Ridgway, London, 218p.
- Maheshwari HK 1972. Permian wood from Antarctica and revision of some Lower Gondwana wood taxa. Palaeontographica 138 B 1-43.
- Pant DD & Singh VK 1987. Xylotomy of some woods from Raniganj Formation (Permian), Raniganj Coalfield. India. Paleontographica 203B 1-82p.
- Prasad MNV 1982. An annotated synopsis of Indian Palaeozoic gymnosperm woods. Review of Palaeobotany & Palynology 38: 119-156.
- Scott DH 1902. On the structure of certain Palaeozoic stems with the *Dadoxylon* type of wood. Transactions of Royal Society of Edinburg 40 331-362.
- Seward AC 1917 Fossil plants, III. Cambridge.
- Seward AC 1919. Fossil plants, IV. Cambridge.
- Singh SN 1958. Dadoxylon sahnii from the Olive series of Salt Range, West Punjab, Pakistan. Journal of Paleontological Society of India 3 43-46.
- Sze HC 1934. On the occurrence of an interesting fossil wood from Urumchi (Tihua) in Sinkiang. Bulletin of Geological Society of China 13 581-189.
- Sze HC 1946. A fossil wood from Ninghsia. Bulletin of Geological Society of China 26 · 101-104.

- Sze HC 1952. A petrified wood from Northern Shansi, with special reference to the age of Shichienfeng Series in North China. Sci. Rec. Acad. Sin. 5 : 171-181.
- Sze HC 1954. A preliminary study of the fossil flora of the Pingdingshan coalfield in central Henan. Rec. Acad. Sin. 3 : 243-255.
- Tian Baolin & Wang Shijun 1987. On cordaitean stems in coal balls from Taiyuan Formation in W. Mountain, Taiyuan, Shanxi. Acta Palaeontol. Sin. 26 : 196-204 (in Chinese with English abstract).
- Wang Jun, Liu Huaqing, Shen Guanglong & Zhang Hong 1998. Notes on the island distribution pattern of the Permian Cathaysian flora in China-An example of the application of the equilibrium theory of island biogeography in palaeobiogeography. Palaeogeography. Palaeoclimatology, Palaeoecology. 142 : 23-31.
- Wang Shijun 1989. Cordaites in coal ball of Taiyuan Formation of Shanxi and Shandong provinces and their lining environment. Journal of China University of Mining & Technology 18: 71-80 (in Chinese with English abstract).
- Wang Shijun, Jiang Yaofa & Qin Yong 1994. A new petrified wood from Taiyuan Formation, Xuzhou coalfield, Jiangsu Province. Acta Bot. Sin. 36 : 194-198.
- Wang Shijun, Hu Yufan & Cui Jinzhong 2000. A new species of *Araucarioxylon* Kraus from the Early Early Permian, Nei Mongol, China. Acta Botanica Sinica 42 : 427-432.
- Wang Yue 1998. The Evolution of Permian Geography of China. Unpublished Ph.D. dissertation, Nanjing Institute of Geology and Palaeontology, Nanjing, 165p.
- Wang Zhiqiang 1985. Palaeovegetation and plate tectonics: Palaeophytogeography of North China during Permian and

Triassic times. Palaeogeography, Palaeoclimatology, Palaeoecology. 49 : 25-45.

- Wang Zhiqiang 1989. Permian gigantic palacobotanical events in North China. Acta Palaeontol. Sin. 28: 314-343 (in Chinese with English abstract).
- Yao Zhaoqi, Liu Lujun & Zhang Shi 1994. Permian wood from western Henan, China: implications for palaeoclimatological interpretations. Review of Palaeobotany & Palynology 80: 277-290.
- Zeiller R 1900. Elements de Paleobotanique. P. 421. Georges Carre et C Naud, Editeurs, Paris.
- Zhang Hong 1991. Implication of coal-forming palaeoclimate of gigantoterid plants in the North China. Coal Geological Exploration 19 : 7-15 (in Chinese with English abstract).
- Zhang Wu & Zheng Shaolin 1984. Two new species of *Dadoxylon* from the Zhesi Formation in Xiwuzhumuqi of Inner Mongolia. J. Changchun Coll. Geol. 4 : 69-71 (in Chinese with English abstract).
- Zheng Shaolin 2000. Review of taxonomic and nomenclatural problems on *Dadoxylon* and *Araucarioxylon* in recent years. Chinese Bulletin of Botany 17 (special issue): 53-60 (in Chinese with English abstract).
- Ziegler AM, Hulver ML & Rowley DB 1997. Permian World Topography and Climate. In: Martin IP (Editor)—Late Glacial and Postglacial Environmental Changes-Quaternary. Carboniferous-Permian and Proterozoic : 111-146. Oxford University Press, New York.