Representation of acritarchs across the Permian-Triassic Boundary in India

Archana Tripathi

Tripathi A 1997. Representation of acritarchs across the Permian-Triassic Boundary in India. *Palaeobotanist* 46 (1,2) : 112-117.

The paper deals with the review of published as well as new data on acritarchs from the Late Permian and Early Triassic sediments of peninsular India. Acritarch representation in terms of form diversity and quantitative acme phase is assessed. From the present state of knowledge the Acritarcha Group shows high form diversity during latest Permian with high quantity in South Rewa and Rajmahal basins and Godavari Graben. During Early Triassic low to medium form diversity is observed in Damodar and South Rewa Gondwana basins. During late Early Triassic high form diversity and high quantity is represented in Talcher Coalfield. The record of *Micrbystridium, Cymatiosphaera* and *Verybachium* in the Late Permian and *Muraticavea* in Early Triassic sediments significantly points towards transgression of sea during Late Permian and Late Early Triassic in India although no physical data is available.

Key-words-Acritarch, Palaeoenvironment, Permian-Triassic Boundary, India.

Archana Tripathi, Birbal Sahni Institute of Palaeobotany, 53 University Road, Lucknow 226 007, India.

सारौँश

भारत में परमियन-ट्रायॅसिक सीमा पर ऍकीटार्कों की उपस्थिति

अर्चना त्रिपाठी

इस शोध-पत्र में प्रायद्वीपीय भारत के अनंतिम परमियन एवं प्रारम्भिक ट्रायॅसिक अवसादों से प्राप्त एकीटार्को पर प्रकाशित साहित्य एवं नये ऑकड़ों की विवेचना की गई है । आकारिकीय विभिन्नता एवं परिमाणात्मक विश्लेषण के आधार पर इनका मूल्यॉकन किया गया है। गोदावरी द्रोणिका तथा दक्षिण रीवा एवं राजमहल द्रोणीयों में अनंतिम परमियन काल से प्राप्त एकीटार्क अत्यधिक विविधता प्रदर्शित करते है । प्रारम्भिक ट्रायॅसिक काल में दामोदर एवं दक्षिण रीवा गोंड़वाना द्रोणीयों में निम्न से मध्यम प्रकार की विविधता प्रेक्षित की गई है। लेकिन तलचीर कोयला-क्षेत्र में अनंतिम-प्रारम्भिक ट्रायॅसिक काल में इनमें अधिक विविधता एवं इनकी अधिक मात्रा मिलती है । अनंतिम परमियन काल में माइकोहिस्ट्रिडियम्, साइमेटोत्स्फेयरा और वेरीहाचियम तथा प्रारम्भिक ट्रायॅसिक अवसादों में मूरटिकेविआ की उपस्थिति से इस काल में भारत में समुद्री अतिक्रमण इंगित होता है हालॉकि इसकी पृष्टी हेतु कोई भौतिक ऑकडे उपलब्ध नहीं है ।


THE organic-walled planktonic fossils are referred to as the informal group Acritarcha. This group has received much attention due to its significance in palaeoenvironmental interpretation (Tappan, 1980; Traverse, 1988; Venkatachala & Tiwari, 1988). The acritarchs have been reported from the Indian Gondwana sediments, particularly in the coal deposits (Sinha, 1969; Bharadwaj & Sinha, 1969; Srivastava & Anand-Prakash, 1973; Rawat, 1984; Banerjee & D'Rojario, 1990). The data on acritarch from Permian and Triassic sequences has been synthesized (Tiwari *et al.*, 1995; Prasad *et al.*, 1995) and recently new data on acritarch has accrued from palynological studies of latest Permian and Triassic sequences of Talcher Coalfield (Tripathi, 1996). In the present communication the representation of group Acritarcha across the Permian-Triassic boundary has been discussed.

MATERIAL

The synthesis is based on the following published palynological reports :

Raniganj Coalfield, Damodar Basin—Bharadwaj & Tiwari, 1977; Bharadwaj et al. 1979; Tiwari & Rana, 1981, 1984; Tiwari & Singh, 1983; Singh & Tiwari, 1982.

Singrauli, Korar & Pali coalfields, Son Basin-Sinha, 1969; Bharadwaj & Sinha, 1969; Tiwari & Srivastava, 1984; Tiwari & Ram-Awatar, 1986, 1987.



Text-figure 1—Showing the representative lithocolumns from Rajmahal, Damodar, Son, Mahanadi basins and Godavari Graben considered for the present study.

Talcher Coalfield, Mahanadi Basin-Tripathi, 1996.

Rajmahal Basin-Present work.

Khamam, Chelpur, Chintalpudi, Yellendu, Manuguru, Budharam, Godavari Graben–Srivastava & Jha, 1987, 1992a, 1992b, 1993, 1995.

The lithosequences extracted from these reports are plotted in Text-figure 1 for Damodar, Son, Rajmahal and Mahanadi basins and Godavari Graben. It is observed that the acritarchs are recorded from all sorts of lithofacies—coal, shale and clay. This indicates that the presence of acritarchs is independent of lithofacies.

Analysis of data

The acritarchs are represented by the following genera.

Sphaeromorphitae

Leiosphaeridia Pilasporites Lophospheridium Singraulipollenites Hindisporis Schismatosphaeridium

Netromorphitae

Navifusa Eupoikilofusa

Herkomorphitae

Dictyotidium Maculatasporites Greinervillites Muraticavea Cymatiosphaera

Schizomorphitae

Hemisphaerium Peltacystia Circulisporites Brazilea Balmeella

Polygonomorphitae

Veryhachium

Tasmanititae

Tasmanites

Porata

Tetraporina Schizosporis

Acanthomorphitae

Micrhystridium

Many of these acritarchs have been shown to have affinities with extant algae on the basis of morphological similarities of the cyst and phycoma (Tappan, 1980; Brenner & Foster, 1994; Colbath & Grenfell, 1995; Grenfell, 1995). The acritarchs recorded from the Permian and Triassic sequences of peninsular India represent following living algal groups.

Prasinophyceae

Circulisporites

Schizosporis

1 /	
Fossil	Living
Tasmanites	Phachysphaera
Leiosphaeridia	Holosphaera
Cymatiosphaera	Pterosperma
Dictyotidium	Pterosperma
Muraticavea	Pterosperma
Chlorophyceae	
Fossil	Living
Quadrisporites horridus	Tetrastrum
	punctatum
Zygnematophyceae	
Fossil	Living
Tetraporina	Mougeotia
Peltacystia	Debarya

Debarya

Debarya

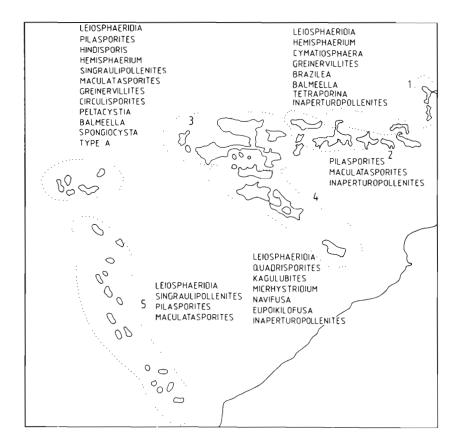
Brazilea	Spirogyra
Kagulubites	Spirogyra
Singraulipollenites	Zygnema
Maculatasporites	Zygnema

Recently the taxa Muraticavea, Cymatiosphaera, Eupoikilofusa, Schismatosphaeridium, Navifusa and Tympanicysta are recorded in addition to already known forms from the subsurface Permian-Triassic sediments of Talcher Coalfield and Rajmahal area. The presence of Micrhystridium in Talcher Coalfield (Tripathi, 1996) and Veryhachium in Godavari Graben (Surésh C. Srivastava, personnel communication) in Late Permian sediments is noteworthy.

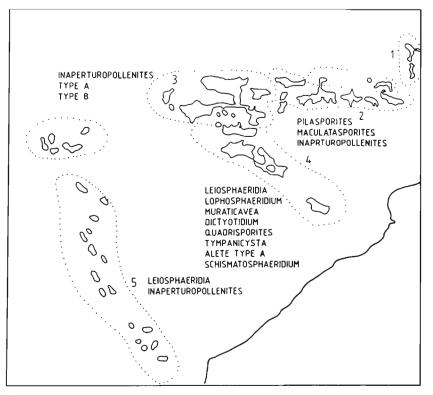
DISCUSSION

Bringing together all the available reports of Late Permian and Triassic acritarch genera, Text-figures 2 and 3 are drawn, respectively showing occurrences of various taxa in different basins. Summarising the data at hand, the qualitative and quantitative representation of acritarchs at a glance is depicted in Textfigure 4. During Permian a High Form Diversity (HFD) is observed in Rajmahal, Son and eastern part of Mahanadi basins and Medium Form Diversity (MFD) in Godavari Graben. It is noted that the HFD is reported from coalfacies in Talcher and Singrauli coalfields, while MFD in Godavari Graben. The clay lithofacies in Rajmahal Basin shows HFD while in Godavari the condition is reverse, the clays have a level of Low Form Diversity (LFD). In Ranigani Coalfield which provides complete and continuous palynosequence from Late Permian to Early Triassic, LFD is on record throughout. Analysing the quantitative distribution of acritarchs during Late Permian it is clear that High Quantity (HQ) is recorded in Rajmahal, Son and Godavari and Low Quantity (LQ) in Talcher and Damodar.

The representation of acritarchs in the Early Triassic sequence (Text-figure 4) indicates a LFD in Raniganj and Korar, HFD in Talcher Coalfield, and LFD in Godavari Graben. Regarding the quantitative occurrence LQ in Damodar and Son basins, MQ in Godavari Graben and HQ in Mahanadi Basin is recorded.



Text-figure 2—Occurrence of acritarchs during Late Permian in peninsular India. Numbers 1-5 represent Rajmahal, Damodar, Son and Mahanadi basins and Godavari Graben, respectively.



Text-figure 3—Occurrence of acritarchs during Early Triassic in peninsular India. The numbers 1-5 represent Rajmahal, Damodar, Son and Mahanadi Basins and Godavari Graben, respectively.

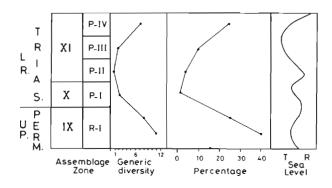
Summing up the data in nut shell the diversity (at generic level) and frequency curves are drawn (Text-figure 5). The curves reveal fluctuations in diversity and frequency both. During Late Permian the diversity and frequency both were high which gradually go down in the earliest Triassic. During late Early Triassic a prominent increase is evidenced in diversity as well as richness.

SYSTEM	PALYNOZONE		RAJMAHAL	DAMODAR	SON	MAHANADI	GODAVARI
	(1)	(2)			1002562	1	
s	Playfordiaspora cancellasa	P-IV		LFD. LQ		HFD, HQ	
		P-III		LFD, 1.Q			LFD, HQ
		P-11		LFD. LQ			
	Krempı- pollenites ındıcus	P-1		LFD. LQ	LFD. LQ		
UPPER PERM IAN	Densipollenues nugnicorpus z	2	HFD. HQ	LFD. LQ	MFD. HQ	HFD. LQ	MFD, HQ
		R-I		LFD, LQ	HFD, HQ		LFD. HQ

 $\label{eq:fd_formula} FD + FORM DIVERSITY; \ Q + QUANTITY; \ L + LOW - M + MEDIUM; \ H + HIGH \\ LFD + < 2; \ MFD + 2-4, \ HFD + > 5; \ LQ + 1-5\%, \ MQ + 5+10\%, \ HQ + > 10\% \\$

Text-figure 4—Summary of qualitative and quantitative representation of acritarchs across the Permian-Triassic Boundary in peninsular India.

There are two aspects of acritarch usagestratigraphical and palaeoecological. The stratigraphical aspect is proved promising for the Early Palaeozoic sequences as most of the forms appear by Devonian and towards the end of Devonian "phytoplankton blackout" is recognised (Riegel, 1996). For deducing palaeoecology and palaeoenvironment the presence of Micrhystridium and Veryhachium in Late Permian palynoassemblage, although rare, is significant, as these represent definite marine environment; these may represent increased salinity due to backflow of sea water during transgression. Similarly Cymatiosphaera and Muraticavea, known from the Early Palaeozoic marine sediments, are present in the Late Permian of Rajmahal Basin and late Early Triassic of Talcher Coalfield, respectively. Cymatiosphaera and Muraticavea of Herkomorphitae Group show affinity with Prasinophyceae. According to Colbath and Grenfell (1995), the prasinophytes, having established fossilisation potential, are restricted to marine microplankton. Hence, the two taxa provide information regarding the increased salinity during Late Permian and late Early Triassic. Strikingly the abundance of Muraticavea to the extent of dominant



Text-figure 5—Diversity and frequency curves of acritarchs and the sea level changes in Late Permian and Early Triassic period (sea level changes adapted after Vail *et al.*, 1977).

category in the late Early Triassic sediments of Talcher Coalfield corroborates with the regressive phase of Early Triassic transgression (Text-figure 4). This provides a clue for the Early Triassic transgression in India although no physical evidences are known so far.

CONCLUSIONS

From the preceding account following conclusions are drawn:

- 1. High Form Diversity is evidenced during latest Permian.
- 2. During latest Permian High Quantity is present in Rajmahal and South Rewa Gondwana basins and Godavari Graben.
- Low to Medium Form Diversity is observed during Early Triassic in Damodar and South Rewa Gondwana basins.
- 4. High Form Diversity and High Quantity occur during late Early Triassic in Talcher Coalfield.
- 5. The presence of taxa *Micrhystridium*, *Veryhachtum* and *Cymatiosphaera* in the Late Permian sediments and the abundance of taxa *Muraticavea* in late Early Triassic sediments provide clues for the Late Permian and Early Triassic transgression in India.

REFERENCES

- Banerjee 'M & D'Rozario A 1990. Palynostratigraphic correlation of Lower Gondwana sediments in the Chuperbhita and Hura basins, Rajmahal Hills, eastern India. *Rev. Palaeobot. Palynol.* 65: 239-256.
- Bharadwaj DC & Sinha V 1969. Sporological succession and age of Jhingurdah seam, Singrauli Coalfield, M.P., India. *Palaeobotanist* 17: 275-287.

- Bharadwaj DC & Tiwari RS 1977. Permian-Triassic miofloras from the Raniganj Coalfield, India. *Palaeobotanist* 24: 26-69.
- Bharadwaj DC, Tiwari RS & Anand-Prakash 1979. Permo-Triassic palynostratigraphy and lithological characteristics in Darnodar Basin, India. *Biol. Mem.* 4(1 & 2) : 49-82.
- Brenner W & Foster CB 1994. Chlorophyceae algae from the Triassic of Australia. *Rev. Palaeobot. Palynol.* 80: 209-234.
- Colbath GK & Grenfell HR 1995. Review of biological affinities of Palaeozoic acid resistant, organic-walled eukaryotic algal microfossils including acritarchs. *Rev. Palaeobot. Palynol.* 86: 287-314.
- Grenfell HR 1995. Probable fossil zygnematacean algal spore genera. Rev. Palaeobot. Palynol. 84 : 201-220.
- Prasad B, Jain AK & Mathur YK 1995. Standard palynozonation scheme for the Cretaceous and pre-Cretaceous subsurface sediment of Krishna-Godavari Basin, India. *Geoscience* 16(2): 155-232.
- Rawat MS 1984. Palynological studies of Jatraj seam, Korba Coalfield, M.P., India. *Geophytology* 14 : 228-234.
- Riegel W 1996. The geologic significance of the Late Palaeozoic phytoplankton blackout. Abstract : Ninth International Palynological Congress, Texas, 1996: 133.
- Singh V & Tiwari RS 1982. Pattern of miofloras through Permo-Triassic transition in bore-hole RAD-2, East Raniganj Coalfield, W. Bengal. *Geophytology* 12(2): 181-186.
- Sinha V 1969. Some "Acritarchs" and other microfossils from Barakar Stage of Lower Gondwana, India. *Palaeobotanist* **17** : 326-331.
- Srivastava SC & Jha N 1987. Palynology of Kamthi Formation from Chelpur area, Godavari Graben, Andhra Pradesh, India. *Palaeobotanist* **35**(3): 342-346.
- Srivastava SC & Jha N 1992a. Palynological dating of coal searns in Amavaram area, Khamam District, A.P., India. *Geophytology* **20**: 161.
- Srivastava SC & Jha N 1992b. Palynostratigraphy of Permian sediments in Manuguru area, Godavari Graben, Andhra Pradesh. *Geophytology* 22: 103-110.
- Srivastava SC & Jha N 1993. Palynostratigraphy of Lower Gondwana sediments in Chintalpudi sub-basin, Godavari Graben, Andhra Pradesh. *Geophytology* 23(1): 93-98.
- Srivastava SC & Jha N 1995. Palynostratigraphy and correlation of Permian-Triassic sediments in Budharam area, Godavari Graben, India. J. geol. Soc. India 46 : 647-653.
- Tappan H 1980. The palaeobiology of plant Protists. Freeman, Oxford.
- Tiwari RS & Ram-Awatar 1986. Late Permian palynofossils from the Pali Formation, South Rewa Basin, Madhya Pradesh. *Bull. geol. Min. metall. Soc. India* 54 : 250-255.
- Tiwari RS & Ram-Awatar 1987. Palynostratigraphic studies of subsurface Supra-Barakar sediments from Korar Coalfield, Son Valley, Madhya Pradesh. *Geophytology* 17(2) : 256-264.
- Tiwari RS & Rana V 1981. Sporae dispersae of some Lower and Middle Triassic sediments from Damodar Basin, India. *Palaeobotanist* 27 : 190-220.
- Tiwari RS & Rana V 1984. Palyno-dating of Permian and Triassic sediments in two bore-holes from the eastern limits of Raniganj Coalfield, West Bengal. In: Sharma AK et al. (Editors)—Symposium on Evolutionary botany & biostratigraphy, Calcutta 1979: 425-449. Today & Tomorrow's Printers & Publishers, New Delhi.
- Tiwari RS & Singh V 1983. Miofloral transition at Raniganj-Panchet boundary in East Raniganj Coalfield and its implication on Permo-Triassic time boundary. *Geophytology* 13(2): 227-234.
- Tiwari RS & Srivastava SC 1984. Pałynological dating of Jhingurdah Seam, Singrauli Coalfield : a reappraisal. *Palaeobotanist* **31**(3) : 263-269.

- Tiwari RS, Tripathi A & Vijaya 1995. Organic-walled microfossils of doubtful origin in Permian and Triassic sequences on peninsular India. *Palaeobotanist* 43(1): 1-38.
- Traverse A 1988. Palaeopalynology. Unwin Hyman Ltd., London.
- Tripathi A 1996. Early and Late Triassic palynoassemblages from subsurface Supra-Barakar sequence in Talcher Coalfield, Orissa, India. *Geophytology* 26: 109-118.
- Vail PR, Mitchum RM, Todd RG, Widmier JM, Thompson S, Sangree JB, Bubb JN & Hatlelid WG 1977. Seismic stratigraphy and global changes of sea level. Am. Assoc. Pet. Geol. Mem. 26: 49-212.
- Venkatachala BS & Tiwari RS 1988. Lower Gondwana marine incursion periods and pathways. In : Venkatachala BS & Maheshwari HK (Editors)—Concept, limits and extension of the Indian Gondwana. Palaeobotanist 36 : 24-29.