A fossil wood of *Gynocardia* from the Valia Lignite Mine, Bharuch District, Gujarat

ANUMEHA SHUKLA^{*}, HUKAM SINGH AND R.C. MEHROTRA

Birbal Sahni Institute of Palaeobotany, 53 University Road, Lucknow 226 007, India. *Corresponding author: anu_bsip@yahoo.co.in

(Received 13 October, 2015; revised version accepted 10 December, 2015)

ABSTRACT

Shukla A, Singh H & Mehrotra RC 2015. A fossil wood of *Gynocardia* from the Valia Lignite Mine, Bharuch District, Gujarat. The Palaeobotanist 64(2): 163–168.

The Valia Lignite Mine situated near Bharuch (Gujarat) is poorly explored as far as the animal and plant remains are concerned. In order to explore the mine for building the palaeofloristics and reconstruction of the palaeoenvironment, a few wood pieces were collected from there. Subsurface beds of the early Eocene (Cambay Shale Formation) age are exposed in this open cast mine. A new fossil wood, *Gynocardia eocenica* sp. nov., of the Achariaceae is described for the first time from there. *Gynocardia* is monotypic and found in evergreen rain forests of northeast India, Bangladesh and Myanmar. The occurrence of present fossil indicates that the genus was originated in India during the early Eocene when the climatic conditions were warm and humid. Later on, it became extinct from western India due to the presence of arid to semiarid conditions and confined to northeast India having the equable climate.

Key-words-Fossil wood, Gynocardia, Achariaceae, Early Eocene, Cambay Shale, Gujarat.

वालिया भूराकोयला, जिला भरूच, गुजरात से प्राप्त गायनोकार्डिया जीवाश्म काष्ठ

अनुमेहा शुक्ला, हुकम सिंह एवं आर. सी. मेहरोत्रा

सारांश

भरूच (गुजरात) के पास स्थित वालिया भूरा कोयला खान, जहाँ तक पशु एवं पादप अवशेष संबंधित हैं, कम (शायद) ही अन्वेषित की है। पुरापादपअध्ययन रचित करने और पुरापर्यावरण की पुनर्संरचना हेतु खान को अन्वेषित करने को वहाँ से कुछ काष्ठ अंश संगृहीत किए गए थे। इस विवृत खान में प्रारंभिक आदिनूतन (कैंबे शेल शैलसमूह) कालीन की उपपृष्ठीय संस्तरें अनावरित हुई हैं। वहाँ से पहली बार एकैरिएसी की एक अभिनव (नूतन) काष्ठ, *गायनोकार्डिया इओसेनिया*, जाति नवम वर्णित की गई है। *गायनोकार्डिया* एकलप्ररूपी है तथा उत्तरपूर्व भारत, बाँग्लादेश एवं म्याँमार के सदाहरित वर्षा वनों में मिलती है। मौजूदा जीवाश्म की प्राप्ति द्योतित करती है कि प्रांरभिक आदिनूतन के दौरान जब जलवायवी स्थितियाँ कोष्ण एवं आर्द्र थीं इस वंश की भारत में उत्पत्ति हुई थी। तत्पश्चात, शुष्क से अद्र्धशुष्क स्थितियों की विद्यमानता की वजह से पश्चिमी भारत से यह विलुप्त हो गई तथा स्थिर जलवायू पाने से (रहने से) उत्तरपूर्व भारत तक सीमित रह गई।

सूचक शब्द—जीवश्म काष्ठ, गायनोकार्डिया, एकैरिएसी, प्रारंभिक आदिनूतन, कैंबे शेल, गुजरात।

INTRODUCTION

THE subsurface beds of Cambay Shale Formation (early Eocene) are exposed in an open cast lignite mine at Valia, situated near Surat in Gujarat (Fig. 1). This mine is considered as an extension of the Vastan Lignite Mine because shale–lignite sequence of both the mines lies directly over the Deccan Trap (Punekar & Saraswati, 2010) in southern

Cambay Basin. The Valia Lignite Mine is poorly explored as far as the animal and plant remains are concerned (Samanta *et al.*, 2013). Therefore, a field trip was made to collect fossils and one of us (HS) collected a few wood pieces from there. However, a number of plant and animal remains were described from the nearby Vastan Lignite Mine by various workers (Samant & Tapaswi, 2000, 2001; Samant & Bajpai, 2001; Rana *et al.*, 2004, 2005, 2008; Bhandari *et al.*, 2005;

© Birbal Sahni Institute of Palaeobotany, India

Mandal & Guleria, 2006; Nolf *et al.*, 2006; Garg *et al.*, 2008; Punekar & Saraswati, 2010; Rao *et al.*, 2013).

GEOLOGICAL SETTING

Deposition of shales in this mine is variable in thickness. There are two main lignite seams separated by grey shales and carbonaceous shales (Fig. 2) belonging to the Cambay Shale Formation which overlies the Palaeocene–early Eocene Vagadkhol Formation and underlies the late Eocene Numulitic limestone and marl of the Amravati Formation (Sudhakar & Basu, 1973). On the basis of dinoflagellate cysts from the Vastan Lignite Mine, Garg *et al.* (2008) assigned Ypresian (early Eocene) age to the Cambay Shale Formation. The basal lignite seam was 2.8 m thick and the fossil wood pieces were collected from the upper layer (at 2.6 m) of this seam (Fig. 2).

MATERIAL AND METHODS

The carbonized wood for the present study was collected from the subsurface of the Valia Open Cast Lignite Mine (21°34'25" N; 73°10'7" E), located about 30 km SE of Bharuch in Gujarat (Fig. 1). The site can be approached from the National Highway (NH–8) connecting Kim Four Road Junction. The fossil wood pieces were found embedded in the upper layer of the basal lignite seam (Fig. 2).

The cross (CS), tangential longitudinal (TLS) and radial longitudinal (RLS) sections of the fossil were prepared by the standard method of grinding, polishing and mounting in canada balsam (Lacey, 1963). The type slides are deposited in the Museum of the Birbal Sahni Institute of Palaeobotany, Lucknow (BSIP). The thin sections were examined under the high power light microscope and the anatomical terms used in describing it are those adopted by Wheeler *et al.* (1986) and International Association of Wood Anatomists (1989).

SYSTEMATICS

Family—ACHARIACEAE

Genus—GYNOCARDIA R.Br.

Gynocardia eocenica Shukla et al., sp. nov.

(Pl. 1.1-7)

Description-Wood diffuse porous (Pl. 1.1). Growth rings absent. Vessels poorly preserved but distinct at places, round to oval, small to medium, tangential diameter 60-160 μm, evenly distributed, open (Pl. 1.1); perforations simple; intervessel pits bordered, alternate, minute. Axial parenchyma absent or very rare (Pl. 1.4). Rays closely spaced, 25-35 per mm, 1–3 (rarely 4 celled) seriate, uniseriate rays made up of procumbent cells, 14-18 µm in width and 8-15 cells or 15-515 µm in height; multiseriate rays made up of both procumbent and upright or square cells with 1 to 4 rows of upright/square cells at one or both the ends, 30-60 µm in width and 14-40 cells or 249-600 µm in height (Pl. 1.2, 3); ray to ray fusion present; ray tissue heterogeneous (Pl. 1.5); procumbent cells about 30 µm in radial length and 13–23 µm in tangential height; upright/square cells 33-37 µm in tangential height and about 30 µm in radial length; prismatic crystals present (Pl. 1.5); perforated ray cells observed with scalariform thickening (Pl. 1.6). Fibres aligned in radial rows, thick walled, polygonal in cross section, septa present but poorly preserved (Pl. 1.7).

Holotype—Specimen No. BSIP 40817.

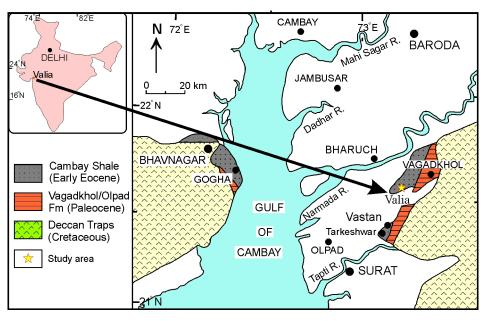


Fig. 1-Geological map showing the Valia Lignite Mine (after Sahni et al., 2006).

Horizon-Cambay Shale Formation.

Locality—Valia Lignite Mine, Bharuch District, Gujarat. *Age*—Early Eocene.

Affinities-The important anatomical features of the fossil such as absence of parenchyma, simple perforations, narrow and closely spaced rays with marginal extensions, heterogeneous ray tissue and septate fibres, etc. indicate its affinities with Flacourtiaceae (Pearson & Brown, 1932; Metcalfe & Chalk, 1950; Kribs, 1959; Ilic, 1991). In India, the family is represented by nine genera, namely Casearia Jacq., Flacourtia Comm.ex L'Hér., Gynocardia R.Br., Hydnocarpus Gaertner, Homalium Jacq., Ryparosa Bl., Scolopia Schreb., Taraktogenos Hassk. and Xylosma G.Forst. (Purkayastha, 1958). A perusal of the insidewood database (http://insidewood.lib.ncsu.edu) indicates that the present fossil shows nearest affinities with Gynocardia odorata R.Br., especially in having small to medium vessels, absence of parenchyma, closely spaced 1-3 seriate homo to heterocellular rays, septate fibres and perforated and/or crystalliferous ray cells. The other genera can be differentiated either in having broader rays (4-10 seriate) or scalariform perforations.

DISCUSSION

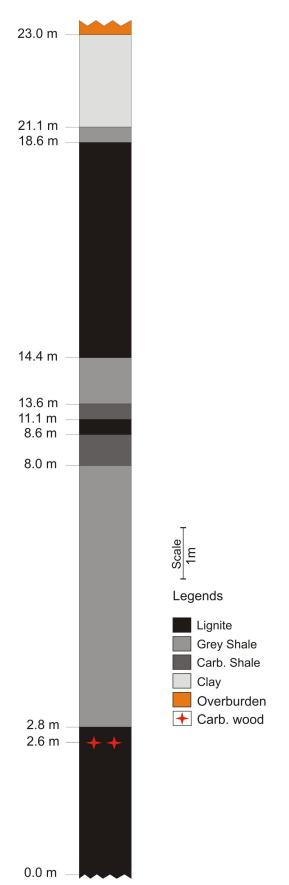
Taxonomists have dumped the family Flacourtiaceae and its genera have been placed to various families, namely Achariaceae, Salicaceae and Samydaceae (APG III, 2009). The genus *Gynocardia* is now placed under Achariaceae. It is monotypic and found in evergreen rain forests of India, Bangladesh and Myanmar (Fig. 3). In India, it occurs in Sikkim and northeast India (Hooker, 1872; Mabberly, 1997).

As far as our knowledge is concerned, no fossil wood of Gynocardia has yet been described from any part of the world. As it is being reported for the first time, it is described as Gynocardia eocenica, Shukla et al., sp. nov., the specific name indicating its age. Only a few leaves and a seed of Gynocardia are known (Fig. 3) to date from the Siwalik sediments (Neogene) of India and Nepal (Konomatsu & Awasthi, 1999; Prasad et al., 1999; Khan et al., 2014). Thus, the present fossil becomes the oldest record of the genus. Its presence indicates that the genus was originated in India during the early Eocene when the climatic conditions were warm and humid. Later on, it became extinct from western India due to the shift in monsoon pattern (Shukla et al., 2013, 2014) resulting in arid to semiarid climate (Merh, 1995). The genus, at present, is confined to northeast India having the equable climate.

The plant megafossils from the nearby Vastan Lignite Mine belong to *Melanorrhoea* Wall. and *Swintonia* Griff. of the Anacardiaceae (Singh *et al.*, 2015), *Annona* Linn. of

Fig. 2—Litholog of the Valia Lignite Mine showing the location of carbonized wood (marked by stars).

﴾



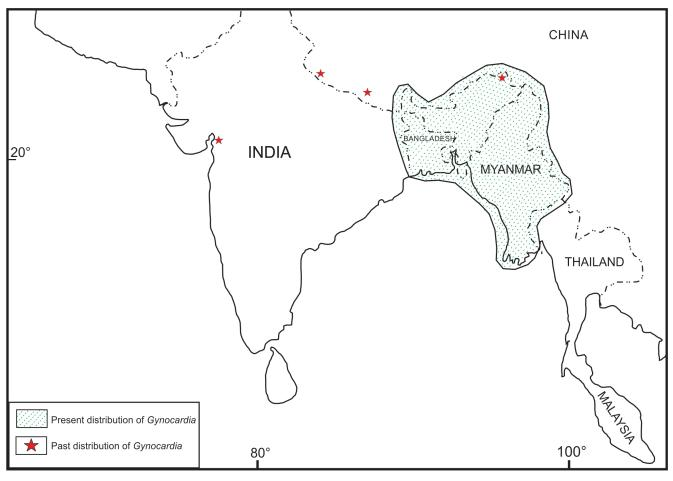


Fig. 3—Distribution of Gynocardia in time and space.

the Annonaceae (Prasad *et al.*, 2014), *Calophyllum* Linn. of the Calophyllaceae, *Combretum* Loefl. and *Terminalia* Linn. (Singh *et al.*, 2010, 2015) of the Combretaceae, *Diospyros* Linn. of the Ebenaceae (Singh *et al.*, 2015), *Lagerstroemia* Linn. of the Lythraceae (Singh *et al.*, 2010, 2015), *Pterospermum* Schreb. of the Malvaceae (Singh *et al.*, 2015), *Aglaia* Lour. of the Meliaceae (Guleria *et al.*, 2009), *Ziziphus* Mill. of the Rhamnaceae (Singh *et al.*, 2010), *Gardenia* J. Ellis and *Anthocephalus* A. Rich. of the Rubiaceae, *Sarcomelicope* Engler of the Rutaceae, *Schleichera* Lour. of the Sapindaceae (Singh *et al.*, 2015), besides a palm (Prasad *et al.*, 2013). All these evidences indicate tropical warm and humid climate favouring luxurious growth of rain forest in the region during the period of deposition. The present finding from the Valia Lignite Mine supports this view.

Acknowledgements—The authors are thankful to Prof. Sunil Bajpai, Director, Birbal Sahni Institute of Palaeobotany, Lucknow for providing infrastructural facilities and permission to publish this work. One of them (HS) is grateful to the authorities of the Valia Lignite Mine for permitting him to collect the fossils.

PLATE 1

Gynocardia eocenica Shukla, Singh & Mehrotra, sp. nov.

- Cross section of the fossil wood in low power showing shape, size and distribution of vessels (marked by arrows) (Scale = 500 μm).
- Tangential longitudinal section of the fossil in low power showing closely spaced rays (MSR = multiseriate ray; USR = uniseriate ray) (Scale = 200 μm).
- 3. Tangential longitudinal section of the fossil in high power showing structure of rays (Scale = 100μ m).
- 4. Cross section of the fossil wood in high power showing absence of

parenchyma (Scale = $100 \ \mu m$).

- 5. Radial longitudinal section of the fossil showing heterogeneous ray tissue and prismatic crystals (PC) (Scale = $200 \mu m$).
- 6. An enlarged multiseriate ray showing perforated ray cell (PRC) with scalariform thickening (Scale = $50 \mu m$).
- Tangential longitudinal section of the fossil showing septate fibres (SF) (Scale = 50 μm).

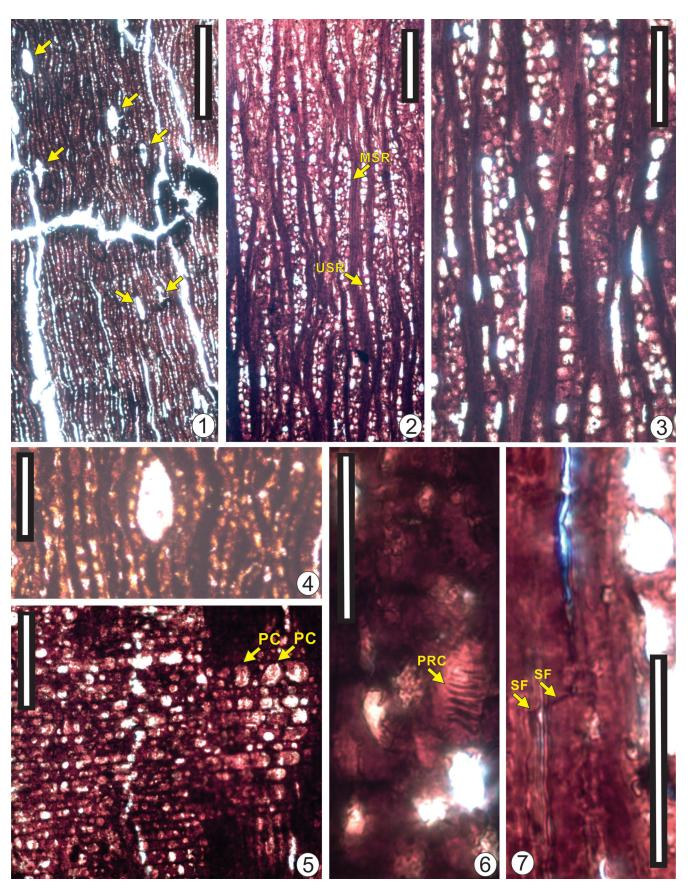


PLATE 1

REFERENCES

- Angiosperm Phylogeny Group 2009. An update of the Angiosperm Phylogeny Group classification for the orders and families of flowering plants: APG III. Botanical Journal of the Linnean Society 161: 105–121.
- Bhandari A, Singh H & Rana RS 2005. A note on the occurrence of ostracodes from the Vastan Lignite Mine, Gujarat. Journal of the Palaeontological Society of India 50: 141–146.
- Garg R, Ateequzzaman K, Prasad V, Tripathi SKM, Singh IB, Jauhri AK & Bajpai S 2008. Age diagnostic dinoflagellate cysts from the lignite– bearing sediments of the Vastan Lignite Mine, Surat District, Gujarat, western India. Journal of the Palaeontological Society of India 53: 99–105.
- Guleria JS, Sahni A, Shukla A & Singh H 2009. A *Teredolites* infested fossil wood from the Lower Eocene sediments of the Vastan Lignite Mine of Gujarat, western India. Palaeobotanist 58: 93–100.

Hooker JD 1872. The Flora of British India. L Reeve & Co., Kent.

Ilic J 1991. CSIRO Atlas of Hard Woods. Springer, Berlin.

- International Association of Wood Anatomists 1989. IAWA list of microscopic features for hardwood identification. International Association of Wood Anatomists Bulletin New Series 10: 219–332.
- Khan MA, Spicer TEV, Spicer RA, & Bera S 2014. Occurrence of *Gynocardia* odorata Robert Brown (Achariaceae, formerly Flacourtiaceae) from the Plio–Pleistocene sediments of Arunachal Pradesh, northeast India and its palaeoclimatic and phytogeographic significance. Review of Palaeobotany and Palynology 211: 1–9.
- Konomatsu M & Awasthi N 1999. Plant fossils from Arung Khola and Binai Khola Formation of Churia Group (Siwalik), west–central Nepal and their palaeoecological and phytogeographical significance. Palaeobotanist 48: 163–181.
- Kribs DA 1959. Commercial foreign woods on the American market. Pennsylvania State University, Pennsylvania.
- Lacey WS 1963. Palaeobotany Technique. In: Carthey JD & Duddington I (Editors)— Viewpoint in Biology 2: 202–243. Butterworths, London.
- Mabberley DJ 1997. The plant book. A portable dictionary of vascular plants. Cambridge University Press, Cambridge.
- Mandal J & Guleria JS 2006. Palynology of Vastan Lignite (Surat District), Gujarat: its age, palaeoecology and depositional environment. Palaeobotanist 55: 51–66.
- Merh SS 1995. Geology of Gujarat. Geological Society of India, Bangalore.
- Metcalfe CR & Chalk L 1950. Anatomy of the dicotyledons, 1 & 2. Clarendon Press, Oxford.
- Nolf D, Rana RS & Singh H 2006. Fish otoliths from the Ypresian (Early Eocene) of Vastan, Gujarat, India. Bulletin de l'Institut Royal des Sciences Naturelles de Belgique, Sciences de la Terre 76: 105–118.
- Pearson RS & Brown HP 1932. Commercial Timbers of India, 1 & 2. Government of India, Central Publication Branch, Kolkata.
- Prasad M, Antal JS, Tripathi PP & Pandey VK 1999. Further contribution to the Siwalik flora from the Koilabas area, western Nepal. Palaeobotanist 48: 49–95.
- Prasad M, Singh H, Singh SK, Mukherjee D & Estrada Ruiz E 2013. Early Eocene arecoid palm wood, *Palmoxylon vastanensis* n. sp. from Vastan Lignite, Gujarat, India: its palaeoenvironmental implications. Journal of the Palaeontological Society of India 58: 115–123.
- Prasad M, Singh H & Singh SK 2014. Early Eocene Annona fossils from Vastan Lignite Mine, Surat District, Gujarat, India: age, origin and palaeogeographic significance. Current Science 107: 1730–1735.

Punekar J & Saraswati PK 2010. Age of the Vastan Lignite in context of some

oldest Cenozoic fossil mammals from India. Journal of the Geological Society of India 76: 63-68.

- Purkayastha SK 1958. Family Flacourtiaceae. In: Chowdhury KA & Ghosh SS (Editors)—Indian Woods 1: 44–56. Manager of Publications, Delhi.
- Rana RS, Kumar K & Singh H 2004. Vertebrate fauna from the subsurface Cambay Shale (Lower Eocene), Vastan Lignite Mine, Gujarat, India. Current Science 87: 1726–1733.
- Rana RS, Singh H, Sahni A, Rose KD & Saraswati PK 2005. Early Eocene chiropterans from a new mammalian assemblage (Vastan Lignite Mine, Gujarat, Western Peninsular margin): oldest known bats from Asia. Journal of the Palaeontological Society of India 50: 93–100.
- Rana RS, Kumar K, Escarguel G, Sahni A, Rose KD, Smith T, Singh H & Singh L 2008. An ailuravine rodent from the Lower Eocene Cambay Formation at Vastan, western India, and its palaeobiogeographic implications. Acta Palaeontologica Polonica 53: 14.
- Rao MR, Sahni A, Rana RS & Verma P 2013. Palynostratigraphy and depositional environment of Vastan Lignite Mine (Early Eocene) Gujarat, western India. Journal of Earth System Science 122: 289–307.
- Sahni A, Saraswati PK, Rana RS, Kumar K, Singh H, Alimohammadian H, Sahni N, Rose KD, Singh L & Smith T 2006. Temporal constraints and depositional palaeoenvironments of the Vastan Lignite Sequence, Gujarat: analogy for the Cambay Shale hydrocarbon source rock. Indian Journal of Petroleum Geology 15: 1–20.
- Samant B & Bajpai S 2001. Fish otoliths from the subsurface Cambay Shale (Lower Eocene), Surat Lignite Field, Gujarat, India. Current Science 81: 758–759.
- Samant B & Tapaswi PM 2000. Fungal remains from Surat Lignite deposits (Early Eocene) of Gujarat, India. Gondwana Geological Magazine 15: 25–30.
- Samant B & Tapaswi PM 2001. Palaeontology of the Early Eocene Surat Lignite deposits of Gujarat, India. Journal of the Palaeontological Society of India 46: 121–132.
- Samanta A, Bera MK, Ghosh R, Bera S, Filley T, Pande K, Rathore SS, Rai J & Sarkar A 2013. Do the large carbon isotopic excursions in terrestrial organic matter across Palaeocene–Eocene boundary in India indicate intensification of tropical precipitation? Palaeogeography, Palaeoclimatology, Palaeoecology 387: 91–103.
- Shukla A, Mehrotra RC & Guleria JS 2013. Emergence and extinction of Dipterocarpaceae in western India with reference to climate change: fossil wood evidences. Journal of Earth System Sciences 122: 1373–1386.
- Shukla A, Mehrotra RC, Spicer RA, Spicer, TEV & Kumar M 2014. Cool equatorial terrestrial temperatures and the South Asian monsoon in the Early Eocene: Evidence from the Gurha Mine, Rajasthan, India. Palaeogeography, Palaeoclimatology, Palaeoecology 412: 187–198.
- Singh H, Prasad M, Kishor K, Rana RS & Singh SK 2010. Fossil fruits from Early Eocene Vastan Lignite, Gujarat, India: Taphonomic and phytogeographic implications. Current Science 98: 1625–1632.
- Singh H, Prasad M, Kumar K & Singh SK 2015. Early Eocene macroflora and associated palynofossils from the Cambay Shale Formation, western India: Phytogeographic and palaeoclimatic implications. Palaeoworld 24: 293–323.
- Sudhakar R & Basu DN 1973. A reappraisal of Palaeocene stratigraphy of the southern Cambay Basin. Bulletin of the Oil and Natural Gas Commission 10: 55–76.
- Wheeler EA, Pearson RG, La Pasha CA, Zack T & Hatley W 1986. Computer–aided wood identification: References manual. North Carolina Agricultural Research Service Bulletin 474: 1–96.