Ocimum pollen grains from the Subathu Formation (Late Ypresian) of Shimla Hills, Himachal Pradesh, India

SAMIR SARKAR AND VANDANA PRASAD

Birbal Sahni Institute of Palaeobotany, 53 University Road, Lucknow 226 007, India.

(Received 01 October 2001; revised version accepted 26 June 2002)

INTRODUCTION

WELL-PRESERVED pollen grains of *Ocimum* belonging to the family Lamiaceae have been recovered from the Subathu Formation, exposed in the Koshalia *Nala* section, near Koti, Sirmaur District, Himachal Pradesh (Fig. 1). The palynological information of fossil lamiaceous pollen is very meagre. Embolden (1964) reported fossil *Salvia* pollen from the Late Miocene of Alaska for the first time. Later, Von Campo (1976) and Menke (1976) reported some lamiaceous pollen from Late Miocene of Spain and Pliocene of Germany respectively. Boltenhagen (1976a, b) recorded hexacolpate pollen grains from Coniacean of Gabon which resembles *Salvia* pollen. Kar (1996) reported *Ocimumpollenites indicus* from Palana Formation (Eocene) of Rajasthan. As far as the authors are aware, this is the only record of fossil lamiaceous pollen from Indian Tertiary rocks. *Ocimumpollenites* resembles extant *Ocimum* pollen by having thick exine, pluricollumellate, broad reticulation and presence of collumella in the lumina. *Ocimum* is an important genus of the family Lamiaceae (Labiatae) because of its restricted species distribution in tropics. The objective of this communication is to describe *Ocimum* pollen recorded from the Subathu Formation of Lesser Himalayas as

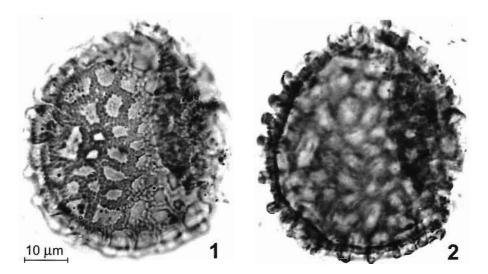


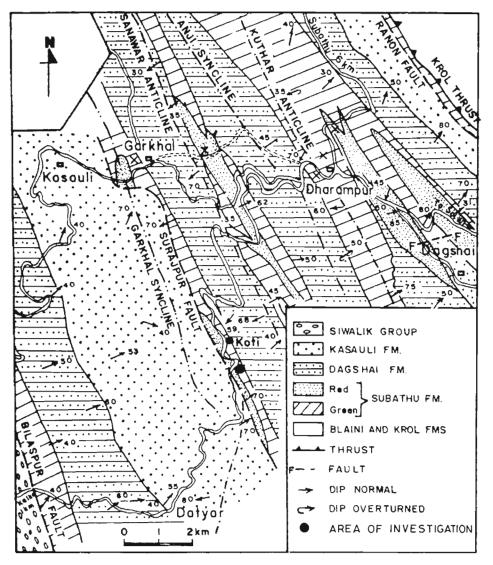
PLATE1

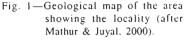
2.

Ocimumpollenites indicus Kar, 1996 (ca x1000); BSIP Slide No. 12021, coordinates: 22 x 96.5.

l

Same specimen in different focus showing distinct collumellate condition (ca x 1000).





well as to throw light on its distribution in India during the Tertiary Period.

OBSERVATION

The recorded pollen grains are found mostly in polar view (Pl. 1). Size range 50-60 μ m in diameter, hexacolpate, brevicolpate, colpi slit funnel-shaped in polar view, exine 3.5 μ m thick, tectate, collumellate, reticulate, reticulation pentagonal or hexagonal and of different shapes and sizes, muri pluricollumellate. The recorded pollen grains are very much similar to those recorded by Kar (1996) from a bore core (No. K-12) at Kuchaur-Benia area, about 30 km south west of Bikaner, Rajasthan. The pluricollumellate condition and prominent reticulation patterns are considered to be important characters for the identification of *Ocimum* pollen in fossil state. Nine species of *Ocimum* are found in India. Among

them, the widely distributed species are O. basillicum, O. sanctum, O. americanum and O. killimundscharicum. It is difficult to assign recorded fossil Ocimum pollen to any particular extant species. However, the present specimens closely resemble pollen grains of extant Ocimum sp. (BSIP Slide No. 9705, Birbal Sahni Institute of Palaeobotany, Lucknow).

REMARKS

The present record of *Ocimum* pollen grains from the Lesser Himalayan sediments indicates that the genus *Ocimum* was widespread during Late Ypresian than hitherto known. On the basis of the restricted distribution and undoubted fossil record of *Ocimumpollenites indicus* in the Early Eocene sediments of India. Kar (1996) postulated that different species of *Ocimum* except *O. killimundscharicum* might have

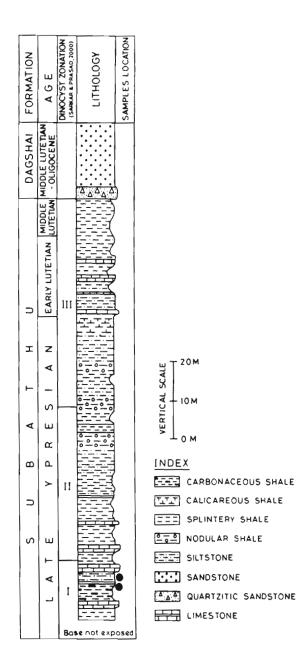


Fig. 2—Litholog (modified after Bhatia & Singh, 1991) showing the location of samples.

originated in India and then migrated towards east and west. The Subathu Formation horizon from which *Ocimum* pollen grains have been described has been dated Late. Ypresian on the basis of Larger Foraminifera (Bhatia & Singh, 1991; Bagi, 1992), nannofossils (Jafar & Singh, 1992) and dinoflagellates (Sarkar & Prasad, 2000). The close similarities between the recorded *Ocimum* pollen grains from widely separated areas viz., Rajasthan and Himachal Pradesh in Eocene times strongly indicates that during Early Eocene the Genus *Ocimum* was well established in the north-western part of India.

Acknowledgements—We are grateful to Professor Anshu Kumar Sinha, Director, Birbal Sahni Institute of Palaeobotany, Lucknow, for allowing us to publish this paper and for constant encouragement throughout the study. We are thankful to Professor SB Bhatia (Retd.) Centre of Advance Studies, Geology Department. Chandigarh for his invaluable help in making the necessary collections from the river section.

REFERENCES

- Bagi H 1992. Contribution to the Ostracode and smaller foraminiferal fauna of the Subathu Formation of parts of Shimla Hills. "Unpublished Ph.D. theses." Panjab University, Chandigarh, 265 p.
- Bhatia SB & Singh RY 1991. Workshop on SEM applications in Micropalaeontology, Guide to Field excursion to Koshalia Nala. Indian Geologists Association, Panjab University, Chandigarh. February 1991, P.1.
- Boltenhagen E 1976a. Pollen et Spores Senonienes du Gabon. Cahiers d' Micropaleontology 3 : 1-21.
- Boltenhagen E 1976b. La microflora Senonienes du Gabon. Revue de Micropalaeontology. 18 : 191-199.
- Embolden WA 1964. Pollen morphology of the genus Salvia, Section Audibertia. Pollen spores 6 : 527-536
- Jafar SA & Singh OP 1992. K/T boundary species with Early Eocene Nannofossils discovered from Subathu Formation, Shimla Himalaya, India. Current Science 62 : 409-413.
- Kar RK 1996. On the Indian origin of Ocimum (Lamiaceae) a palynological approach. Palaeobotanist 43: 43-50.
- Mathur NS & Juyal KP 2000. Atlas of Early Palaeogene invertebrate fossils of the Himalayan foot hills belt, Wadia Institute of Himalayan Geology, Monograph series, Number 1, Dehradun, pp. 257.
- Menke B 1976. Pliozane und altestquartare SporenUnd Pollen flora vonschleswig-holstein. Geologisches Jahrbuch 32: 3-197.
- Sarkar S & Prasad V 2000. Palaeoenvironmental significance of dinoflagellate cysts from the Subathu Formation (Late Ypresian-Middle Lutetian) of Koshalia *Nala* section, Shimla hills, India. Himalayan Geology 21: 167-176.
- Von Campo E 1976. La flore sporopollenique du gisement Miocene terminal de Venta del Moro (Espagne) thesis, Montpellier.